# • **\ • \ |**

Professional quality parts, service and solutions dedicated to your shop.

4th Quarter 2022 - Canada Only



# Tire Changer<sup>™</sup>

- Center Clamp Design for quick, easy operation while minimizing risk of wheel damage
- Leverless Duckhead<sup>®</sup> mount/demount tool acts as a traditional helper device and eliminates traditional tire tools that can mar the surface due to application difficulty
- RoboRoller<sup>®</sup> provides additional power when mounting difficult tires by preventing the bead from rolling back over the mount tool

Max Rim Diameter: 12" - 30" Max Wheel Width: 15" Max Tire Diameter: 50"

COA 80090CEH220 \* Contact your local store for pricing and availability





Offers valid October 2, 2022 - December 31, 2022 For more information, contact your local CarQuest representative. Longer financing available up to 60 months.

# MCC50AHI Wall-Mount Bundle NEW NEW · Compatible with all EV and Hybrid Plug-in Vehicles · 25ft long Universal (J1772) Charging Cable and Hardwired installation Adjustable charging up to 50 Amps · In-body holster · For commercial use only · Specially designed for Indoor or Outdoor use Interactive LCD touchscreen • FREE 1-Year Cloud Service Subscription AIT C50WALL \$109999 Autel<sup>®</sup> MaxiCharger MCC50AHI Post Bundle Includes (1) MCC50AHI Unit and (1) Pedestal Post AIT C50POST1 \$154999 FINANCE IT Installation by a qualified electrician required Schumacher® 12V 1200A Schumacher **Lithium Jump Starter** NEW · 1200 Peak Amps - power for jump starting vehicles in emergencies • 150 PSI Air Compressor for all of your inflating needs · 2.4A USB output port - works with any device powered or charged by USB power · Built-in energy-efficient LED Light • 2.0A Micro USB Port for charging internal battery CBC SL1439 \$**100**99





# **INDEX**

A/C & Cooling Service
Air Compressors
Air Hose & Air/Oil/Grease Reels
Air Pressure Regulators
Air Tools
Battery Chargers 1, 3, 4, 5, 6, 7
Battery Service
Brake Service
Chassis/Suspension Service
Creepers/Shop Seats
Diagnostic Tools
Engine & Drivetrain
EV Chargers
Generators
Grease Guns
Hand Tools
Heavy-Duty Service
Jack Stands
Jump Starters
Lifting & Support 40, 41, 42, 43, 44
Lighting
Oil/Lube Service
PB&E
Power Tools
Pressure Washers
Pullers & Slide Hammers11
Service/Bottle Jacks
Shop Heating
Specialty Tools
Tire Changers
Tire Service 1, 30, 31, 32, 33, 34, 35, 36, 37, 38, 39
TPMS Service
Tool Boxes/Storage
Trailer/Towing
Transfer Pumps
Vacuums
Warning Strobes & Signal Lights54
Welding
Welding Gloves
Welding Helmets
Wheel Alignment Systems
Wheel Balancers

# **NEW PRODUCTS**

# SHOP CREEPERS



# **SALES POLICY**

Participation in this promotional program by a Carquest<sup>®</sup> Auto Parts store is voluntary. Every promotion is a bona fide offer. Occasionally, an advertised item may not be available because of sales that exceed anticipated demand or circumstances beyond our control. We reserve the right to substitute an item of equal or better value in the event that stock of an advertised product is depleted. Prices may vary in different styles and from market to market. Additional delivery and freight charges may be incurred. Errors in prices, descriptions and/or illustrations are not the responsibility of the Carquest® Auto Parts store.

#### PRICES GOOD IN CANADA ONLY.

Additional freight charges may apply on drop ship orders.

#### PRO 21319063-CAN-ENG

Lease terms of 24 through 60 months are available. All leases are subject to credit approval, 1st advance lease payment and a one time non-refundable documentation fee of \$100.00 will be charged on the 1st invoice upon completion of the executed agreement. Minimum financed amount is \$1,000.00 as noted by sample payment information provided by each item.

Please note that finance payments will vary with every transaction, based on transaction size, prevailing rates,

credit history, and other factors. Terms may also vary. All offers subject to change without notice.



NEW

www.groupesfa.com

order your new equipment \* Please note finance payments vary with every transaction, based on transaction size, prevailing rates, credit history, and other factors. Terms may also vary. All programs subject to final approval by Affiliated Financial Services

2

3

Affiliated Financial Services (AFS), an industry leading financial services

for acquiring your NEW Tools & Equipment from CARQUEST® Auto Parts.

Financing your New Equipment is as easy as

Call AFS at 1-855-209-0999

Upon credit approval and documentation,

to complete the credit process

1-2-3 with Affiliated Financial Services...

company across Canada, provides innovative lease-to own finance options

Call your Carquest rep to select your Tools & Equipment

# **NEW PRODUCTS**

# Bartec<sup>®</sup> TECH600PR0 TPMS Tool

- · Keypad 7 key membrane dust and water resistant
- 2.8" high resolution color display
- · Rubber over-moulded, rugged and ergonomic enclosure
- · Wireless V.C.I. J1692 vehicle connection
- · 2.2Ah LiPo battery rechargeable via micro USB
- · Languages: English, French and Spanish
- FREE 2-Year Software and 2-Year Warranty



# **LED WORKLIGHTS**

- Milwaukee® M12™ Underbody Light Kit
- 1200 lumens of TRUEVIEW<sup>™</sup> high definition output
- · 3 power modes for up to 15 hours of run-time
- · IP54: dust and water resistance

MLK 2126-21XC 36999

- · Light head swivels 300° horizontally & 180° vertically
- · 12" extended arm swivels 300° horizontally & 130° vertically
- Includes M12<sup>™</sup> Underbody Light Kit,
- (1) M12<sup>™</sup> REDLITHIUM<sup>™</sup> XC 4.0 Extended Capacity Battery Pack, (1) M12<sup>™</sup> Lithium-ion Battery Charger

Milwaukee<sup>®</sup> M12<sup>™</sup> ROVER<sup>™</sup> Service and

700 lumens of TRUEVIEW<sup>™</sup> high definition output

Repair Flood Light w/ USB Charging

· Up to 24 hours of runtime with 4.0XC battery

· IP54: dust and water resistance

8,000 PSI max operating pressure

· Air bleeder valve for quick priming

· Dispenses up to 7 cartridges per charge

(1) M12<sup>™</sup> Lithium-ion Battery Charger

120° pivoting light head

· Magnetic mounting

MLK 2367-20

\$**89**99



# Autel<sup>®</sup> Tesla Diagnostic Adapter Cables AUTEL

- · Diagnostics cable kit for Tesla S and X model vehicles
- · Compatible with Autel MaxiSYS tablets
- · Cable LAN001: Connects to Tesla port X861 to activate Factory Mode
- · Connects to Tesla port X863 for diagnostics
- · Cable CAN001: For diagnostics of post-2015 vehicles
- · Connects to Tesla port X437

AIT TESKIT

- · Cable CAN002: For diagnostics of pre-2015 vehicles
- Diagnostics cable kit for Tesla S and X vehicle models
- Set of three cables enables MaxiSYS tablet to connect with Tesla S and X vehicles to activate factory mode and perform system diagnostics



# Schumacher<sup>®</sup> 800 Peak Amp Water Resistant Lithium Ion Jump Starter/Power Pack

- Water Resistant –IPX3 enclosed output ports
- · Quickly jump start vehicles up to 20 jump starts per charge
- · Lithium Polymer battery Provides longer life and more charge cycles
- · Safe smart cable/clamps -Spark-free protection against
- overcurrent, short-circuit, overload, overvoltage and overcharge 2.4A + 1A USB ports - Fast charging for all USB devices,
- including smartphones, mp3 players and tablets



# **CTI TECH TIP**

# Modern Suspension Alignment Systems

Today's modern vehicle suspensions require a precise four-wheel alignment that can only be achieved using a modern alignment system. This applies to both front and rear wheel drive vehicles. Sometimes problems can arise from something as small as driving over a pothole, or grazing over a curb. A vehicle will need the alignment checked when noticeable steering problems or uneven tire wear patterns occur.

Restoring a vehicle to proper alignment can be difficult when a technician does not properly understand that there is more to do than setting the angles we are familiar with: caster, camber and toe. For example, a vehicle may have struck a curb and bent a steering knuckle slightly. If the vehicle is returned to within specifications without replacing the bent steering knuckle, it may drive okay in a straight line, but produce handling and tire wear issues when cornering.

If alignment angles need a major correction, it may be an indication that the vehicle symmetry has changed. It is necessary to focus on the measurements that will indicate this condition before proceeding. If the vehicle is not symmetrical, setting the alignment angles to specifications most likely will not correct handling and tire wear issues.

Vehicle dimensioning supplies technicians with information on possible frame or body damage. Frame or body straightening may be needed to correct vehicle symmetry problems. Axle or frame problems will have a direct affect on alignment readings including: caster, camber and thrust angle. If there is an excessive problem with these angles, make sure to check symmetry measurements to determine if the vehicle is tracking properly. There are six different measurements that refer to vehicle symmetry that we will cover. Vehicle symmetry measurements include: setback, wheelbase, track width front, track width rear, track width side set and diagonal offset. Specifications for these types of measurements are normally not given, but symmetry from side to side is preferred. The steering axis inward toward the center of the vehicle when compared to true vertical and is viewed from the front of the vehicle. SAI may also be known as kingpin inclination.

Steering axis inclination has three primary functions. Like caster, SAI promotes steering returnability and directional stability. Steering axis inclination also allows for the use of smaller camber angles to maximize traction during turns while maintaining decent tire wear. SAI helps reduce the influence of changing road surfaces on vehicle control by increasing the overall stability of the steering and suspension system.

Included angle is a direct indication of the spindle condition and is very helpful during the diagnosis of damaged components. If the spindle is OK, then the included angle should be correct. When included angle specifications are not available, the correct included angle value can be calculated by adding the camber and steering axis inclination angles. Positive camber results when an included angle is larger than the steering axis inclination angle. Negative camber results when the included angle is less than the steering axis inclination. Steering axis inclination and included angle should be considered any time the vehicle's primary alignment angles do not reveal the root cause of a handling or tire wear issue, or no apparent damage can be seen, but a handling issue is still present.



-

MLK 2446-21XC

and Carrying Case

**DUEST** Technical Institute

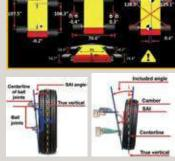
3

NEW

Milwaukee

Milwaukee

**New Products** 







4



# **BATTERY SERVICE**

🔊 Schumacher

Schumacher

# JUMP STARTERS

- Schumacher<sup>®</sup> 1000 Peak Amp Lithium Ion < Jump Starter + Portable Power
- · Lithium Ion Phosphate battery provides longer life and
- more charge cycles Spark-free protection against over current, short-circuit,
- overload, over voltage and over charge 12V DC port adaptor, 2A USB port
- CBC SL1316



#### Schumacher<sup>®</sup> 1200 Peak Amp **Portable Power Station**

- · Works with 4 to 8 cylinder engines
- · 400 Peak watt converter Two 120V AC outlets
- 150 PSI automatic digital air compressor with
- pressure gauge, nozzles and storage area
- 2A USB port
- · Built-in ultra-bright LED light
- CBC SJ1332



# Schumacher<sup>®</sup> 1200A Lithium Jump Starter and Power Pack

- · Lithium Polymer battery Provides longer life and more charge cycles
- · Safe smart cable/clamps -Spark-free protection against overcurrent, short-circuit, overload, overvoltage and overcharge
- 3A USB port for faster charging
- 2.4A USB port Charges USB devices, including smartphones, mp3 players and tablets





# **BATTERY CHARGERS/MAINTAINERS**

Schumacher<sup>®</sup> 15A 12V 3-Bank On-Board

# **Marine Sequential Battery Charger**

- · Ideal for marine deep-cycle batteries IP65 waterproof construction
- · Charges up to three batteries sequentially
- · Microprocessor controlled automatically adjusts
- the amperage rate to charge and maintain batteries · Multi-stage charging for added precision, safety and battery life
- · Float mode monitoring automatically maintains optimum battery charge



# Schumacher<sup>®</sup> 6V/12V 2-Bank 2A Battery Charger/Maintainer

- · For maintaining all power sport, car and marine batteries · Microprocessor-controlled - automatically adjusts amperage rate, to charge and
- maintain batteries
- · Multi-stage charging for added precision, safety and battery life · Float mode monitoring - maintains optimum battery charge
- CBC SC1410



## Schumacher<sup>®</sup> 3A 6/12V Automatic **Battery Charger/Maintainer**

- · Maintains standard, AGM and gel batteries
- Microprocessor-controlled, automatically adjusts
- amperage rate, to charge and maintain batteries Scrolling digital messaging provides instructions on how to charge battery
- Auto-volt detection 6 or 12 volt



# **BATTERY CHARGERS/MAINTAINERS**

<

#### Schumacher<sup>®</sup> 1.5A 6/12V Fully (ASch

- **Automatic Battery Maintainer**
- · Works with standard and AGM batteries Specifically designed for vehicles in storage and cold weather
- · Includes double-sided adhesive and cable tie for mounting
- · Approved for under-the-hood mounting
- · Multi-stage charging and float mode monitoring

CBC SC1300 \$5499

#### Schumacher<sup>®</sup> 1.5A 6/12V Fully **Automatic Battery Maintainer**

- Maintains standard, AGM and deep-cycle batteries
- Microprocessor-controlled, automatically adjusts
- amperage rate, to charge and maintain batteries
- Multi-stage charging for precision, safety and battery life
- Float mode monitoring maintains optimum battery charge
- Auto-volt detection 6 or 12 volt

CBC SC1355



# BATTERY TESTERS

# Autel<sup>®</sup> MaxiBAS BT608 Battery and Electrical System Tester AUTEL

- · Tests the battery, starter, alternator and parasitic draw
- · Read and erase codes and view live data
- 5.5" Android-based touchscreen with user friendly graphic interface
- · Wirelessly connects with VCI via Bluetooth
- · Auto registration after battery replacement for 53 vehicle makes
- Step-by-step electrical reset instructions
- · AutoVIN & VINScan to automatically identify battery parameters by VIN
- · Illustrated instructions for battery positioning and testing Create customized customer repair reports and share with built-in thermal printer, WiFi printing via PC or email
- · Easily update software via WiFi to keep vehicle coverage current

# AIT BT608 \$58999

# **OTC°** Digital Battery Tester

- · Tests 12V batteries (125-1400 CCAs) and analyses by measuring
- multiple parameters within the battery to deliver accurate results
- · Live voltmeter allows easy starting/charging system testing
- · Indicates the battery's good/bad status, voltage, and available CCAs OTC 3183

# OTC

# Schumacher<sup>®</sup> Digital 12V Battery Tester


- · Hand-held tester checks the battery, starting and
- charging systems with digital accuracy
- For 12V SLI and VRLA/AGM/GEL batteries
- · Accepts rating types CCA, CA, EN, IEC, DIN and SAE
- · Operating range: 100-1200 CCA (SAE)
- Testing voltage: 7-15V
- CBC BT175

# Schumacher<sup>®</sup> Battery Load Tester

- Test load, battery condition, starter motor draw and complete charging system diagnosis
- 50 amp load test for 6 volt batteries
- · 100 amp load test for 12 volt batteries
- Tests 6 and 12 volt batteries up to 1000 CCA



\* Please note finance payments vary with every transaction, based on transaction size, prevailing rates, credit history, and other factors. Terms may also vary. All programs subject to final approval by Affiliated Financial Services.



Schuma

# **BATTERY SERVICE/GENERATORS**

# Autel<sup>®</sup> Multimeter & Current Clamp AUTEL

- · Digital multimeter and current clamp kit includes 400 Amp clamp, probes and leads
- Compatible with MaxiBAS BT608 and BT609 **Battery Analysis Tools**
- · Measures voltage, current and resistance
- · Troubleshoot electrical system
- · Measures battery strength
- AC/DC frequency range up to 20 KHz
- · Effective measurement range of 20mA to 400A DC



# EV CHARGING STATIONS

# Autel<sup>®</sup> MaxiCharger Level 2 AUTEL **50A EV Charging Station**

- with Side Holster Hardwire Compatible with all EV and Hybrid Plug-in Vehicles
- · Adjustable charging up to 50 Amps
- · For residential use only
- Autel Charge app enables remote start, stop, monitoring and scheduling
- · Specially designed for Indoor or Outdoor use



## Autel<sup>®</sup> MaxiCharger Level 2 **40A EV Charging Station**

with Side Holster NEMA 14-50

- Compatible with all EV and Hybrid Plug-in Vehicles
- · Adjustable charging up to 40 Amps
- · For residential use only
- · Autel Charge app enables remote start, stop, monitoring
- and scheduling Specially designed for Indoor or Outdoor use



Installation by a qualified electrician required

# SCHUMACHER<sup>®</sup> PORTABLE GENERATORS

# Schumacher® 880 Wh Portable Power Generator

- · Rechargeable lithium ion battery power is quiet and safe for indoor use
- · 1000W Pure Sine Wave Inverter for running sophisticated electronic appliances
- Two 110V AC Household Outlets provide back-up power for home appliances
- Four USB Ports: 3A/2.4A for charging USB devices, including smartphones, mp3 players and tablets
- Two 12 Volt DC Output Ports
- One 12V DC Accessory Port
- · Provides all day power and fully recharges in only 10.5 hours



# Schumacher<sup>®</sup> 535W Portable Power Generator

- · Powered by a rechargeable lithium ion battery
- · No fumes or fuel quiet and safe for indoor use Built-in 500W Pure Sine Wave Inverter for running sophisticated electronic appliances
- Two 110V AC Household Outlets provide back-up power for home appliances
- · Four USB Ports: 3A/2.4A for charging USB devices, including
- smartphones, mp3 players and tablets
- Two 12 Volt DC Output Ports
- One 12V DC Accessory Port
- · Runs for up to 22 hours
- · Recharges in only 12 hours





🍊 Schumacha

# FIRMAN<sup>®</sup> WHISPER SERIES GENERATORS

#### FIRMAN<sup>®</sup> Whisper Series 3300/3000 Watt **Remote Start Gas Portable Generator**

- Max Pro Series 171cc FIRMAN Engine
- 1.8 gallon tank provides up to 9 hours of runtime
- Outlets (1) TT-30R (RV Ready) 120V 30A,
- (1) 5-20R Duplex 120V 20A, 12V (W/Battery Charging Cables), (1) USB (5V, 2.1 amps)

3000 running watts/ 3300 starting watts

FRM W03083

# \$**1700**99

#### FIRMAN<sup>®</sup> Whisper Series 2100/1700 Watt **Recoil Start Gas Portable Generator**

- Max Pro Series 80cc FIRMAN Engine
- · .9 gallon tank provides up to 9 hours of runtime
- Outlets (1) 5-20R Duplex 120V 20A. 12V (W/Battery
- Charging Cables), (1) USB (5V, 2.1 amps) 1700 running watts/ 2100 starting watts
- FRM W01782





# FIRMAN<sup>®</sup> HYBRID SERIES GENERATORS FIRMAN

FIRMAN<sup>®</sup> Hybrid 10,000 Watt Tri Fuel Portable Generator

- Gasoline, Propane, and Natural Gas
- · 439cc Tri fuel engine with low oil shut off and cast iron sleeve
- 8 gal tank provides 12hrs of run-time. Propane tank not included
- Outlets: (2) 5-20R 20A-120V, (1) 14-50R 50A-120/240V, (1) L14-30R 30A-120V/240V Twist Lock, (1) L5-30R 30A-120V Twist Lock FRM T08071

#### FIRMAN<sup>®</sup> 10000/8000 Watt Electric Start Gas or Propane Dual **Fuel Portable Generator**

- Max Pro Series 439cc FIRMAN Engine
- with low oil shutdown and cast iron sleeve Up to 12 hour run time - 8 Gallons of Gasoline
- Outlets: (1) 5-20R Duplex 120V 20A GFCI, (1) L5-30R 120V - 30A, (1) L14-30R
- 120V/240V Twistlock, (1) 14-50R Dual Voltage 120V/240V - 50A 8000 running watts/ 10000 starting watts - Gas
- · 7250 running watts/ 9050 starting watts LPG FRM H08053




#### FIRMAN<sup>®</sup> 4550/3650 Watt Electric **Start Gas or Propane Dual Fuel Portable Generator**

- Max Pro Series 208cc FIRMAN Engine with low oil shutdown and cast iron sleeve
- Up to 14 hour run time 5 Gallons of Gasoline, Up to 10.5 hour run time - 20lb Propane
- Outlets: (1) TT-30R (RV Ready) 120V 30A, (2) 5-20R Duplex 120V - 20A, (1) L5-30R 120V - 30A
- 3650 running watts/ 4550 starting watts Gas
- 3300 running watts/ 4100 starting watts LPG
- FRM H03651









**Battery Service/Generators** 







Installation by a qualified electrician required

# **GENERATORS/SPECIALTY & HAND TOOLS**

# FIRMAN<sup>®</sup> PERFORMANCE SERIES GENERATORS

## FIRMAN<sup>®</sup> 10000/8000 Watt Performance Series Generator

- 8 Gallon Tank with 12 hour Run Time Max Pro Series 439cc FIRMAN Engine
- 4-in-1 Data Minder Measures Volts, Hertz.
- Hours, and Low Oil Indicator Outlets - (1) 14-50R 120V/240V - 50A,
- (1) L14-30R 120V/240V 30A Twistlock, (1) L5-30R 120V - 30A,
- (1) 5-20R Duplex 120V 20A
- · 10000 running watts/ 8000 starting watts
- With remote start



#### FIRMAN<sup>®</sup> 7125/5700 Watt **Performance Series Generator**

- 8 Gallon Tank with 12 hour Run Time
- Max Pro Series 389cc FIRMAN Engine
- 4-in-1 Data Minder Measures Volts, Hertz, Hours, and Low Oil Indicator
- Outlets (4) 5-20R 20A-120V.
- (1) L14-30R 30A-120V/240V Twistlock, (1) L5-30R 30A-120V Twistlock · With remote start
- FRM P05703

## FIRMAN<sup>®</sup> 4550/3650 Watt Generator

- Max Pro Series 208cc FIRMAN Engine • 5 gallon tank with fuel gauge provides up to
- 14 hours of runtime • Outlets - (1) TT-30R (RV Ready) 120V - 30A,
- (1) L14-30R 120V 30A Twistlock, (1) 5-20R Duplex 120V - 20A
- · 3650 running watts/ 4550 starting watts
- With remote start



# FIRMAN<sup>®</sup> 4450/3550 Watt Generator

- Max Pro Series 208cc FIRMAN Engine · 5 gallon tank with fuel gauge provides up to 14 hours of runtime
- Outlets (1) TT-30R (RV Ready) 120V 30A, (1) L5-30R 120V - 30A Twistlock, (1) 5-20R Duplex 120V - 20A 3550 running watts/ 4450 starting watts

FRM P03501



### FIRMAN<sup>®</sup> 1500/1200 Watt Recoil **Start Gas Portable Generator**

- · 80cc engine with low oil shut off and cast iron sleeves • 1.7 gallon tank with fuel gauge provides up to
- 10 hours of runtime
- 5-20R 120V 20A Duplex, 12V 8.3A DC Outlet
- 1200 running watts/ 1500 starting watts FRM P01202

# FIRMAN<sup>®</sup> Generator Power Cord 25

- 10 Gauge 30 AMP wiring
- · Fully insulated, rated for outdoor use · Individual circuit breakers for each (3) outlet







# FIRMAN<sup>®</sup> 50A Parallel Kit **FIRMAN**

- Connects two FIRMAN Inverter generators together to double or triple your power
- Built in compartment for paralllel cords for easy storage

FRM 1201 \$1999

## FIRMAN **FIRMAN**<sup>®</sup> **GENERATOR COVERS**

<ul> <li>Pull Cord Drawstring</li> <li>Double Insulated Fabric Liner</li> </ul>	<ul><li>East To Install</li><li>Weather Resistant</li></ul>
Туре	Size

#### Number Price Small Generator Cover 17.5" X 14.1" X 15.1" FRM 1006 \$27.89 Inverter Generator Cover 22.8" X 17.3" X 17.9" FRM 1007 \$27.89 Small Inverter Generator Cover 18.9" X 11.8" X 15.4" FRM 1008 \$27.89 25.4" X 18.3" X 19.5" Medium Generator Cover FRM 1002 \$27.89 29.5" X 21.7" X 24" Large Generator Cover FRM 1009 \$32.49

Line

Code

Part

# A/C SERVICE Lisle<sup>®</sup> Spill-Free Funnel Lisle<sup>®</sup>

- · Allows a guick visual check of coolant
- · Eliminates trapped air pockets which cause erratic cooling system and heater performance
- · Controls the proper amount of coolant entering system and enables unattended filling of the cooling system

# Lisle<sup>®</sup> 6-Piece Angled Disconnect Tool Set

- · Disconnects spring lock couplings on Ford and Chrysler A/C lines
- · Works on fuel lines and other quick disconnect couplings on domestic and import vehicles
- Six sizes: 5/16", 3/8", 1/2", 5/8", 3/4" and 7/8"



# Lisle<sup>®</sup> 6-Piece Disconnect Tool Set

- Set of six tools which disconnect the spring lock couplings on Ford and Chrysler A/C line
- · Also works on fuel line quick connect couplings found on GM, Ford, and Chrysler
- The 5/16" size fits on push lock connectors found on Ford radiators and transmission lin
- Set includes six sizes: 5/16", 3/8", 1/2", 5/8", 3/4" and 7/8"



# BATTERY SERVICE

# Lisle<sup>®</sup> Battery Brush

- · Cleans dirt and corrosion from battery terminals and cable clamps
- · External brush cleans cable clamps and internal brush cleans terminal posts
- Case is made of high impact plastic that will not weaken in cleaning solutions

LST 11120 Ş**7**99 ſisle

LST 24400

# **BRAKE SERVICE**

# Lisle<sup>®</sup> Disc Brake Pad Spreader *Lisle*

· Makes changing pads an easier job Tool compresses disc brake piston for easy pad installation **N**99













# BRAKE SERVICE

- OTC° Bubble (I.S.O.) Flaring Tool Kit
- Designed for crack-free bubble flares on soft steel
- tubing used in automotive brake systems Includes forged steel yoke, flaring
- bar, and all the adapters needed for ISO bubble flaring
- Includes four dies: 4.75, 6, 8 and 10mm adapters and moulded case



# OTC<sup>®</sup> Double Flaring Tool Kit

- Designed for double or single flare in copper. aluminum soft steel brake line, and brass tubing (to 45 degrees)
- Includes five adapters 3/16" through 1/2" (4.8mm through 12.7mm)
- Chrome swivel, made of alloy steel reduces friction
- · Forged yoke made of heat treated steel
- Includes moulded case



#### Lisle Lisle<sup>®</sup> Speedy Brake Pad Spreader

- · Squeeze the handle and the fast acting plunger compresses disc brake pistons in seconds
- · Makes brake pad replacement an easy job LST 24300



#### <u> fisle</u> Lisle<sup>®</sup> Double Flaring Tool Kit

- · Makes both single and double SAE flares · Includes everything to flare thin wall steel, aluminum or .040 wall soft copper tubing
- · Includes 5 thread dies and adapters for forming double flares on the following tubing sizes: 3/16", 1/4", 5/16", 3/8" and 1/2"



# Lisle<sup>®</sup> Stone Type Glaze Breaker *Lisle*

- Controlled pressure assures positive. adjustable contact through full range
- · Operates with any electric drill
- · Furnished with 3" long 220 grit stones · Adjustable stop collar permits quick selection of
- two range settings, from 2" to 4" and from 4" to 7" Stone arms are easily compressed to eliminate cylinder scratches



# Lisle<sup>®</sup> Spring Pliers

· Use plier tips to stretch brake spring

· Handle ends remove and install spring over anchor post LST 11260

Lisle



# Lisle<sup>®</sup> Brake Piston Tool

- · Rotates piston back into the caliper when replacing pads
- · Fits most domestic and some import applications
- · Use with 3/8" drive ratchet and extension







# Branick<sup>®</sup> 7600 Strut Spring Compressor

- Handles the heaviest coil-over-shocks, . Heavy duty acme thread on light trucks and SUV's, without · Wall, bench or mobile cart mounting
- needing additional adapters
- Longer handles for extra torque
- Multi-position upper spring hooks can be arranged for ultimate flexibility to fit "factory" coil spring configurations
- options Max Spring Compression Capacity: 3,000 lbs
- Minimum Spring Diameter: 3-1/2" Maximum Spring Diameter: 11-1/2'



## Lisle<sup>®</sup> Inner Tie Rod Tool

- · The rounded socket ends prevent access to the wrench flats.
- This tool utilizes six crows feet, to engage the wrench flats
- · Long socket slips over tie rod end and connects to the crows foot
- · The inner tie rod can be removed and installed

without removing the rack LST 45750



# Lisle<sup>®</sup> Pickle Fork Kit

- Kit consists of 1-1/8", 15/16" and 11/16" forks and two handles; one for hammering, the other for use with an air hammer (.401" shank)
- · All forks are threaded to interchange with either handle LST 41500



# Lisle<sup>®</sup> Stepped Ball Joint Separator Lisle<sup>®</sup>

- Used to replace worn out ball joints and remove CV drive shafts on FWD vehicles
- 15/16" LST 18530



# **DIAGNOSTIC TOOLS**

# **OTC°** Cylinder Leakage Kit

- Diagnose internal engine Pressure regulated problems such as bad rings,
- valves and leaking head gaskets · Long flex 24" 14 mm hose
- Dual 2-1/2" gauges and rugged • 10 mm, 12 mm and 18 mm protective outer boot thread adapters
- Scales read 0-100 psi and 0-700 kPa

OTC 5609

#### OTC<sup>®</sup> Transmission/Engine Oil Pressure Kit

- Kit comes complete with high and low pressure gauges and 13 adapters for most
- applications
- Quick-couplers for easy disconnect · High pressure gauge reads 0-400 PSI and low pressure 0-100 PSI
- OTC 5610

#### Lisle Lisle<sup>®</sup> Compression Tester

- · Gauge registers 0-300 PSI and 0-2100 kpa
- Fits 14mm and 18mm thread sizes
- LST 20250

















# **DIAGNOSTIC TOOLS**

Lisle<sup>®</sup> Vacuum Gauge & Fuel Pump Tester *Lisle* · Easy reading gauge assures accurate vacuum and pressure checks



## Lisle<sup>®</sup> Computer Safe Circuit Tester Lisle<sup>®</sup>

- Draws less than 21 mA at 12V DC
- Operating range 3-28V
- · The red light indicates positive polarity, green indicates negative polarity



#### Lisle<sup>®</sup> Heavy Duty Circuit Tester Lisle

- · Quickly test low voltage up to 12V
- · Probe, handle, cord and clamp are reinforced for extra durability
- · 49" cord with strain relief spring



# ENGINE AND DRIVETRAIN

## Heli-Coil<sup>®</sup> M14 x 1.25 Sav-A-Thread Kit

- · Can be used to repair both taper seat and gasket type spark plug assemblies
- · Three insert lengths available to accommodate all spark plug reaches
- · Piloted reamer tap means no drilling is necessary and perfect alignment of the tapped hole



## Heli-Coil<sup>®</sup> SAE & Metric Spark Plug Thread Repair Kits

- · Kits contain a tap, installation tool, a quantity of inserts and detailed instructions
- · The inserts are precision formed coils of extremely hard stainless steel (18-8) diamond shaped wire
- · When installed into a tapped hole, the insert provides permanent conventional screw threads

# Metric Kits Size (Number of Inserts)

M6 x 1 (12)	M5 x 0.8 (12)
	нс 5546-5 \$39.99
HC 5546-6 <b>334.77</b>	HC 5546-5 <b>337.77</b>
M8 x 1.25 (12)	M9 x 1.25 (12)
HC 5546-8 <b>\$32.99</b>	HC 5546-9 <b>\$39.99</b>
M10 x 1.25 (12)	M10 x 1.5 (12)
HC 5543-10 <b>\$52.99</b>	HC 5546-10 <b>\$39.99</b>
M12 x 1.25 (6)	M12 x 1.5 (12)
HC 5543-12 <b>\$62.99</b>	HC 5544-12 <b>\$73.99</b>
M12 x 1.75 (6)	M14 x 1.5 (6)
HC 5546-12 <b>\$55.99</b>	HC 5544-14 <b>\$83.99</b>
SAE Kits Size (Number of	f Inserts)
1/4"-20 (12)	5/16"-18 (12)
HC 5521-4 <b>\$23.99</b>	HC 5521-5 <b>\$23.99</b>
	7/16"-14 (6)
3/8"-16 (12) HC 5521-6 <b>\$23.99</b>	HC 5521-7 <b>\$29.99</b>

# HC 5521-8 **S36.99**

# ENGINE AND DRIVETRAIN

# Lisle® Broken Spark Plug Remover for Ford 3 Valve *Lisle*

- Removes broken spark plugs from 2004 and newer Triton 3 valve per cylinder engines (a common problem)
- Includes a unique porcelain pusher tool and a tapered left-hand thread remover for removing the broken spark plug without leaving the porcelain in the engine cylinder
- Porcelain pusher is used to press the porcelain piece, without
- breaking the porcelain, farther into the plug tip
- · Blow-moulded storage case included

LST 65600



#### Lisle<sup>®</sup> Oxygen Sensor Socket

- Special 22mm socket with cut away slot to provide clearance for wire harness
- · Provides adequate depth to fit over sensor
- Use with 3/8" square drive or 1" wrench

# LST 12100



## POWERBUILT<sup>®</sup> Tubing Bender **POWERBUILT**

Bends automotive line tubing from 3/16" to 3/8" diameter



## Lisle<sup>®</sup> Inline Spark Tester

- · Quickly diagnose problems with all ignition systems
- Double-ended to offer a straight boot and a 90° boot on one tool
- · With engine running, tool flashes a mirror image of ignition spark





# Lisle<sup>®</sup> Mini Tubing Cutter *Lisle*

· For all types of metal tubing · Completely non-corrosive

· Handles smallest tubing to 5/8" 0.D.



LST 50000 \$**8**99

# **OIL/LUBE SERVICE** SWIVEL-GRIPPER \_\_\_\_\_\_

## **Oil Filter Wrenches**

- · Features the swivel handle, gripper "teeth" and 1" wide stainless steel band
- Swivel handle makes it easy to remove filters in hard to reach locations
- · Vinyl covered handle

Standard 3-1/2" - 3-7/8"

LST 53500 1099

# Lisle<sup>®</sup> Big Range Filter Wrench \_\_\_\_\_\_\_\_

- Range: Up to 6" Use with 1/2" drive or 3/4" socket wrench
- LST 63500





\* Please note finance payments vary with every transaction, based on transaction size, prevailing rates, credit history, and other factors. Terms may also vary. All programs subject to final approval by Affiliated Financial Services.



KellColl

HellColl





WRENCHES



POWERBUILT

## **POWERBUILT° Metric & SAE Combination Wrenches**

· Crafted from premium chrome vanadium steel

· 15° offset and chamfered openings for easy mating to fasteners

· Z-Drive box end contacts the flat walls of fasteners

Туре	Line Code	Part Number	Price
7MM	TLS	644111	\$2.99
8MM	TLS	644112	\$3.99
9MM	TLS	644113	\$3.99
10MM	TLS	644114	\$3.99
11MM	TLS	644115	\$3.99
12MM	TLS	644116	\$4.99
13MM	TLS	644117	\$4.99
14MM	TLS	644118	\$5.99
15MM	TLS	644119	\$6.99
16MM	TLS	644120	\$6.99
17MM	TLS	644121	\$7.99
18MM	TLS	644122	\$7.99
19MM	TLS	644123	\$8.99
21MM	TLS	644125	\$10.99
22MM	TLS	644126	\$12.99
24MM	TLS	644128	\$12.99
1/4"	TLS	644140	\$2.99
5/16"	TLS	644141	\$3.99
3/8"	TLS	644142	\$3.99
7/16"	TLS	644143	\$3.99
1/2"	TLS	644144	\$4.99
9/16"	TLS	644145	\$5.99
5/8"	TLS	644146	\$5.99
3/4"	TLS	644147	\$8.99
7/8"	TLS	644149	\$12.99
15/16"	TLS	644150	\$12.99
1-1/16"	TLS	644153	\$17.99
1-1/8"	TLS	644154	\$21.99
1-1/4"	TLS	644155	\$25.99

# **ADJUSTABLE WRENCHES**

**POWERBUILT<sup>®</sup> Adjustable Wrenches** • Extra thick 1" I-beam design



10" TLS 644042 | 12" TLS 644043 | 12" TLS 64404 | 12" TLS 644043 | 12" TLS 64404 | 12" TLS 75 TLS 64404 |



POWERBUILT

Milwaukee® 7-Piece **Ratcheting Combination** NEV **Wrench Sets Metric Set** SAE Set • 8MM to 17MM • 3/8 to 3/4" MLK 48-22-9506 MLK 48-22-9406 1099 1099 Milwaukee® 7-Piece Flex Head Milwaukee **Combination Wrench Sets Metric Set** SAE Set • 8MM to 17MM • 3/8 to 3/4" MLK 48-22-9529 MLK 48-22-9429 **POWERBUILT**° POWERBUILT **Ratcheting Combo Set** 7-Piece Set Metric Set SAE Set • 8MM to 19MM • 5/16 to 3/4" TLS 642762 TLS 640990 Λ

RATCHETING COMBO WRENCH SETS

# POWERBUILT® 1/4" DRIVE RATCHETS



POWERBUILT® 1/4" Drive 36-Tooth Quick Release POWERBUILT Gear-to-Gear Ratchet TLS 640508



**POWERBUILT® 3/8" DRIVE RATCHETS** 

3/8" Drive 36 Tooth Quick Release Gear-to-Gear Ratchet TLS 641520

\$1699

3/8" 72-Tooth Head Ratchet TLS 649931

Please note finance payments vary with every transaction, based on transaction size, prevailing rates, credit history, and other factors. Terms may also vary. All programs subject to final approval by Affiliated Financial Services.





POWERBUILT

For more information, contact your local CarQuest representative. 13

FREUHT

POWERBUILT

**POWERBUILT® 1/2" DRIVE RATCHETS** 

1/2" Drive 36 Tooth Quick Release **Gear-to-Gear Ratchet** TLS 642509



1/2" Drive 72-Tooth Sealed Head **Gear-to-Gear Ratchet** TLS 649932



SOCKETS Powerbuilt° 1/2" I	Drive De	ep Sockets	POW Berious Too
Туре	Line Code	Part Number	Price
1/2" Deep - 1-1/16"	TLS	648217	\$9.99
1/2" Deep - 21MM	TLS	640836	\$7.99
1/2" Deep - 22MM	TLS	640837	\$7.99
1/2" Deep - 23MM	TLS	640838	\$5.99
1/2" Deep - 24MM	TLS	640840	\$7.99
1/2" Deep - 27MM	TLS	640841	\$11.99

# **POWERBUILT® 1/2" Drive Deep Impact Sockets**

I OWENDOIEI .			p impact of	JUNULO
Туре		Line Code	Part Number	Price
1/2" Deep Impact -	9/16"	TLS	647171	\$7.99
1/2" Deep Impact -	5/8"	TLS	647172	\$7.99
1/2" Deep Impact -	3/4"	TLS	647174	\$8.99
1/2" Deep Impact -	13/16"	TLS	647175	\$9.99
1/2" Deep Impact -	7/8"	TLS	647176	\$10.99
1/2" Deep Impact -	15/16"	TLS	647177	\$11.99
1/2" Deep Impact -	1"	TLS	647178	\$11.99
1/2" Deep Impact -	1-1/8"	TLS	647179	\$11.99
1/2" Deep Impact -	1-1/4"	TLS	647180	\$11.99
1/2" Deep Impact -	1-1/16"	TLS	647194	\$12.99
1/2" Deep Impact -	12MM	TLS	647181	\$7.99
1/2" Deep Impact -	14MM	TLS	647183	\$7.99
1/2" Deep Impact -	15MM	TLS	647184	\$7.99
1/2" Deep Impact -	17MM	TLS	647186	\$7.99
1/2" Deep Impact -	18MM	TLS	647187	\$8.99
1/2" Deep Impact -	19MM	TLS	647188	\$8.99
1/2" Deep Impact -	20MM	TLS	647192	\$9.99
1/2" Deep Impact -	21MM	TLS	647189	\$9.99
1/2" Deep Impact -	22MM	TLS	647190	\$10.99
1/2" Deep Impact -	24MM	TLS	647191	\$11.99
1/2" Deep Impact -	26MM	TLS	647193	\$14.99

# POWERBUILT<sup>®</sup> 1/2" Drive Axle Nut Socket

	DINGAA	10 1141 000	not		
Туре	Line Code	Part Number	Price	Serious Tools For Serious Work*	
1/2" Axle Nut - 30MM	TLS	648469	\$11.99		Real Property in
1/2" Axle Nut - 32MM	TLS	648470	\$15.29		
1/2" Axle Nut - 34MM	TLS	648471	\$13.99		
1/2" Axle Nut - 35MM	TLS	647079	\$15.99		
1/2" Axle Nut - 36MM	TLS	648472	\$13.99		
1/2" Axle Nut - 38MM	TLS	647080	\$20.99		1

# Lisle<sup>®</sup> 1/2" 12 pt. Axle Nut Socket



SOCKETS

POWERBUILT

POWERBUILT® 3/4" Drive 12 pt. Shallow Sockets

Туре	Line Code	Part Number	Price
3/4" Shallow - 1-1/2"	TLS	643210	\$20.99
3/4" Shallow - 1-5/8"	TLS	643212	\$21.99
3/4" Shallow - 1-3/4"	TLS	643214	\$23.99
3/4" Shallow - 1-7/8"	TLS	643216	\$24.99



POWERBUILT

# DRIVE IMPACT SOCKET SETS

Milwaukee<sup>®</sup> SHOCKWAVE Impact Dutv<sup>™</sup> 3/4" Drive SAE Deep Socket Set 8-Piece 6 pt.

• Includes: 1", 1-1/16", 1-1/8", 1-1/4", 1-5/16", 1-3/8", 1-7/16", 1-1/2"

MLK 49-66-7018 S



# Milwaukee<sup>®</sup> SHOCKWAVE Impact Duty<sup>™</sup> 3/4"

Drive Metric Deep Socket Set 8-Piece 6 pt. · Includes: 26mm, 27mm, 29mm, 30mm, 32mm, 35mm, 36mm, 38mm







# Milwaukee<sup>®</sup> SHOCKWAVE Impact Duty<sup>™</sup> 1/2"

Drive SAE Deep Socket Set 12-Piece 6 pt. Includes: 3/8", 7/16", 1/2", 9/16", 5/8", 11/16", 3/4", 13/16", 7/8", 15/16", 1", 1-1/16"



## POWERBUILT® 1/2" Drive Impact POWERBUILT **Socket Sets**

**18-Piece 6 point Set** 

**Metric Set** · Includes 10 - 19mm, 21mm - 24mm, 27mm, 30mm, 32mm impact sockets, 5" impact extension, storage case. TLS 940838

SAE Set

 Includes 5/16" - 1-5/16" impact sockets, 5" impact extension, storage case TLS 940837

#### **YOUR CHOICE** 95% EACH

POWERBUILT® 1/2" Drive Deep Well Impact **Socket Sets 11-Piece 6 point Set** SAE Set

• Includes 3/8" - 1"

TLS 647049

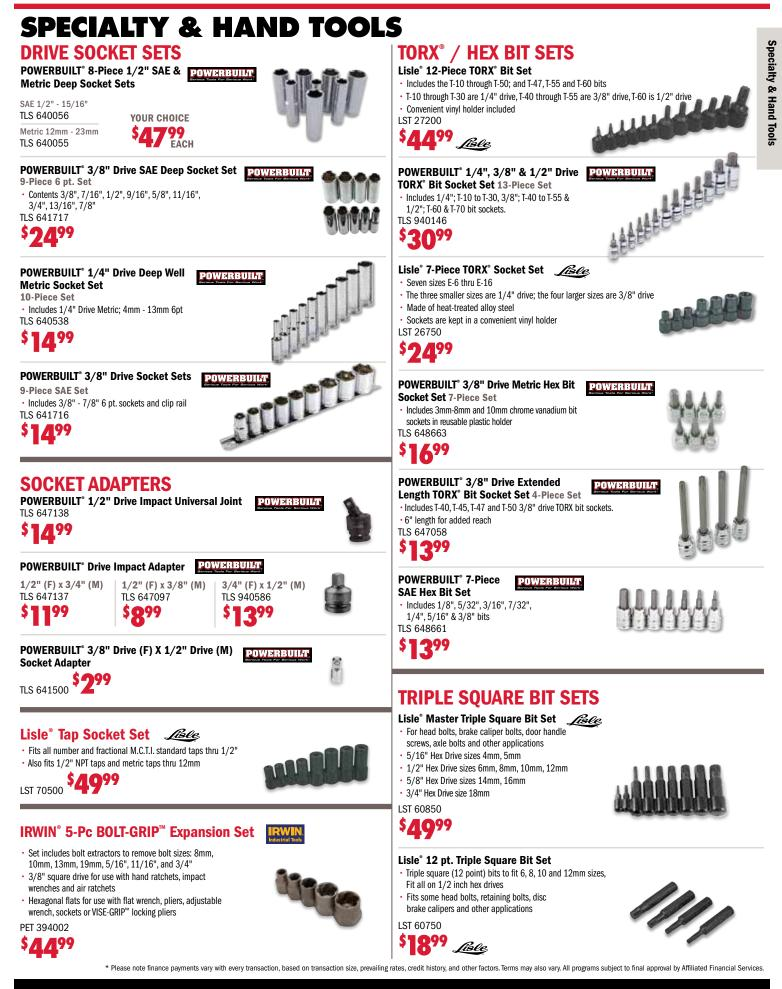
· Deep well impact sockets



\$**81**99 1/2" 12 pt. Axle Nut - 30MM LST 39510 \$19.99 \* Please note finance payments vary with every transaction, based on transaction size, prevailing rates, credit history, and other factors. Terms may also vary. All programs subject to final approval by Affiliated Financial Services.

DOWEDDITT





# POWERBUILT® TOOL SETS POWERBUILT

# **POWERBUILT® Master Mechanic's Service Tool Set**

# 152 Piece

- 1/4", 3/8" & 1/2" Drive 72 Tooth Quick Release Sealed Head Ratchets
- 19 Pc. SAE sockets: 3/16" 13/16"
- 9 Pc. deep well SAE sockets: 7/32" 11/16"
- · 19 Pc. metric Sockets: 4 thru 19mm
- 8 Pc. deep well metric sockets: 7 thru 15mm
- 1/4" Drive 3" Extension Bar
- 1/4" Drive Spinner Handle
- 1/4" Drive Bit Coupler
- 3/8" Drive Spark Plug Sockets: 5/8", 13/16"
- 3/8" Drive Hex Bit Sockets: 1/4", 5/16", 3/8", 8mm, 10mm
- 3/8" Drive Torx Bit Sockets: T-40, T-45, T-50, T-55
- 3/8" Drive Extension Bars: 3", 6"
- 3/8" F Drive x 1/4" M Drive
- Adapter 3/8" Drive Universal Joint
- 1/2" Drive 5"
- Extension Bar
- 1/2" F Drive x 3/8" M Drive Adapter
- 6 Pc. SAE long handle combination wrenches: 5/16" - 5/8"

# TLS 642453

# \$**7N1**99

# POWERBUILT<sup>®</sup> 1/4" & 3/8" Drive

- Mechanic's Tool Set 80 Piece
- 15 Pc. SAE sockets: 5/32" 3/4" • 10 Pc. deep well SAE sockets: 7/32" - 3/4"
- 18 Pc. metric sockets: 4 thru 19mm
- · 13 Pc. deep well metric sockets: 4 thru 19mm · 72 Tooth quick release sealed head ratchets
- 3" Extension bars
- · Spinner handle & bit coupler
- 18 Pc. specialty tools including: star. hex, Phillips, & slotted bits



# POWERBUILT<sup>®</sup> 3/8" Drive

- **Mechanic's Tool Set 47 Piece** 12 Pt. SAE sockets: 3/8", 7/16", 1/2", 9/16", 5/8",
- 11/16", 3/4", 13/16"
- 6 Pt. deep well SAE sockets: 5/16", 11/32", 3/8", 7/16", 1/2", 9/16", 5/8", 11/16", 3/4", 13/16"
- 12 Pt. metric sockets: 6 thru 19mm
- 6 Pt. deep well metric sockets: 6 thru 19mm
- 72 Tooth quick release sealed head ratchet
- 3" Extension bar
- · Durable storage case





# **POWERBUILT® 33-Piece Socket Set**

1/4" & 3/8" Drive SAE/Metric Socket Set • Includes 1/4" Drive SAE; 5/32" - 1/2" and Metric; 6mm - 8mm 6 pt. sockets & 3/8" Drive SAE; 3/8" - 5/8", and Metric; 9mm - 18mm 12 pt. sockets,3/8" Drive Spin Ratchet, 3" extension, 3/8"(F) x 1/4"(M) adapter, 5/8" spark plug socket.



\* Please note finance payments vary with every transaction, based on transaction size, prevailing rates, credit history, and other factors. Terms may also vary. All programs subject to final approval by Affiliated Financial Services.

- · 6 Pc. metric long handle combination wrenches: 8 thru 15mm • 11 pc. SAE hex key wrenches: 0.05"- 1/4" • 11 Pc. metric hex key wrenches: 1.27 thru 6mm
- Screwdriver bits: Torx: T-10, T-15, T-20, T-25, T-27,
  - T-30, T-40 Phillips: #0 (2 ea.), #1 (2 ea.), #2 (2 ea.), #3 (2 ea.) Flat: 1/8", 5/32", 3/16" (2 ea.), 1/4" (2 ea.), 5/16" Hex: 3/32", 1/8", 5/32", 3/16", 1/4", 3mm, 4mm, 5mm, 6mm, 7mm Square: S-1, S-2, S-3
  - Durable Storage Case

# POWERBUILT® TOOL SETS POWERBUILT POWERBUILT® 1/4" Drive Mechanic's Tool Set

# **38 Piece**

- 6 Pt. SAE Sockets: 3/16", 7/32", 1/4", 9/32", 5/16", 11/32", 3/8", 7/16", 1/2"
- 6 Pt. Deep Well SAE Sockets: 3/16", 7/32", 1/4", 9/32", 5/16", 11/32", 3/8", 7/16", 1/2"
- 6 Pt. Metric Sockets: 4, 5, 6, 7, 8, 9, 10, 11, 12mm
- 6 Pt. Deep Well Metric Sockets: 4, 5, 6, 7, 8, 9, 10, 11, 12mm
- · 72 Tooth Quick Release Sealed Head Ratchet
- 2" Extension Bar
- · Durable Storage Case

TLS 642450

\$**46**99



#### Milwaukee MILWAUKEE<sup>®</sup> TOOL SETS

# Milwaukee® Ratchet and Socket Sets

- FOUR-FLAT<sup>™</sup> socket sides for wrench-
- ready design that deter rolling 90-Tooth ratchet offers 4° arc swing
- · Slim profile ratchet head with flush direction lever Steel storage case with removable inner tray

50-Piece; 1/4" Drive; SAE & Metric

- Includes (1) 90-Tooth ratchet, (1) 3" extension, (1) 6" extension and (1) universal socket
- SAE sockets: (11) standard from 5/32" 9/16" (11) deep from 5/32" - 9/16"
- Metric sockets: (12) standard from 5mm 15mm; (12) deep from 5mm - 15mm

MLK 48-22-9004

56-Piece; 3/8" Drive; SAE & Metric

- · Includes (1) 90-Tooth ratchet, (1) 3" extension, (1) 6" extension and (1) universal hose adapter
- SAE sockets: (12) standard from 1/4" 1"; (10) deep from 1/4" - 7/8"
- Metric sockets: (14) standard from 6mm 19mm; (14) deep from 6mm - 19mm

MLK 48-22-9008

- 47-Piece; 1/2" Drive; SAE & Metric
- (1) 90-Tooth ratchet, (1) 3" extension and 1) 5" extension SAE sockets: (11) standard from 1/2" - 1-1/8"; (8) deep from 1/2" - 15/16"
- Metric sockets: (15) standard from 10mm 24mm; (10) deep from 10mm - 19mm

MLK 48-22-9010

# Milwaukee<sup>®</sup> Shockwave Impact Drill Milwaukee & Drive Set

50-Piece

Includes: 1" Phillips Bits: P1, (4)P2, P3, (2)PR2; Phillips Bit 2" P3; 1" Robertson Bits: SQ1, (3)SQ2, SQ3; Robertson Bit 2" SQ2; 1" TORX<sup>®</sup> Bits: T15, (2)T20, (2)T25, T30; 2" TORX<sup>®</sup> Bits: T20, T25; 1" Slotted Bit: SL 1/8", 3/16", SL 1/4"; 1" Hex Bits: 3/16", 1/4"; 1/4" Magnetic Nut Driver; 5/16" Magnetic Nut Driver"



MLK 48-32-4013 \$5199

 Durable Storage Case TLS 642452



# **TOOL STORAGE**



# HOMAK<sup>®</sup> PRO II SERIES <u>Homak</u>

- Full length aluminum drawer pulls with black plastic end caps
- 100 lb. capacity drawers with removable ball-bearing glides

27" 12-Drawer 2-Section Combo A 27" 5 Drawer Top Chest 26-1/2" W x 24-1/4" D x 21-3/8" H, Storage Capacity: 7,200 cu. in. Line Part **Colour Code Number** 

Black HMK BK02027052 Blue HMK BL02027052 Red HMK RD02027052

YOUR CHOICE 5**570**99

ball-bearing glides

- · EVA Foam drawer liners included Lift latch drawer pulls
- 5"x2" Casters with 520 lb. weight capacity each

D 27"	W x 24	<b>awer Roller Cabinet</b> -1/2" D x 39" H, Ipacity: 9,115 cu. in.
Colour	Line Code	Part Number
Black	HMK	BK04027702
Blue	HMK	BL04027702
Red	HMK	RD04027702
YOUR CH	101CE	9

# HOMAK<sup>®</sup> RS PRO SERIES *Homak*

- · Full length aluminum drawer pulls with
- black plastic end caps 100 lb. capacity drawers with removable
  - · Lift latch drawer pulls capacity each

## 54" 18-Drawer 2-Section Combo

١	54" 8 Drawer Top Chest
	54" W x 23-1/2" D x 21-3/8" H,
	Storage Capacity: 14,300 cu. in.
	Line Part

olour	Code	Number
Black	HMK	BK02065800

- Blue HMK BL02065800
- Red HMK RD02065800

YOUR CHOICE

C

D 54" 10 Drawer Roller Cabinet 54" W x 23-1/2" D x 30-3/8" H, Storage Capacity: 19,800 cu. in.
Line Part Colour Code Number
Black HMK BK04054010
Blue HMK BL04054010
Red HMK RD04054010
\$162999 FINANCE IT

#### Milwaukee MILWAUKEE<sup>®</sup> PACKOUT<sup>™</sup> TOOL BOXES

- Modular connectivity with all PACKOUT<sup>™</sup> components
   Includes interior organizer trays Impact-resistant polymer construction with metal
- reinforced corners
- · Heavy duty latches
- · IP65 rated weather seal

# **3-Drawer Tool Box** 22.1" W × 16.2" D × 14.3" H

- 50 lb. weight capacity
- · Locking security bar to lock drawers with padlock · Integrated quick adjust dividers to customize
- drawer layout MLK 48-22-8443



# G Homak<sup>®</sup> Polypropylene 36" Service Cart <u>Homak</u>

- · High Impact polypropylene won't chip, rust or dent
- · Four 4" X 1" casters. 2 swivel, 2 fixed
- · Bottom shelf for extra storage • 500 lb. maximum capacity

E 2-Drawer Tool Box

50 lb. weight capacity

drawer lavout

MLK 48-22-8442

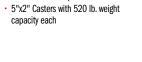
22.1" W × 16.2" D × 14.3" H

· Locking security bar to lock drawers with padlock

· Integrated quick adjust dividers to customize

- HMK PP06046021
- \$**269**99

\* Please note finance payments vary with every transaction, based on transaction size, prevailing rates, credit history, and other factors. Terms may also vary. All programs subject to final approval by Affiliated Financial Services.



· PVC Foam Drawer Liners Included

# **POWER TOOLS**



# Milwaukee<sup>®</sup> M18 FUEL<sup>™</sup> Hackzall<sup>®</sup> Kit Milwaukee

- Includes M18 FUEL<sup>™</sup> Hackzall<sup>®</sup>, M18<sup>™</sup> REDLITHIUM<sup>™</sup> XC5.0 Battery Pack, a M18<sup>™</sup> & M12<sup>™</sup> Rapid Charger, General Purpose SAWZALL® Blade and Contractor Bag
- · Fast cutting, low vibration and powerful one-handed reciprocating saw
- POWERSTATE<sup>™</sup> Brushless Motor and 7/8" stroke length

MLK 2719-21 \$**365**99



# **POWER RATCHETS**

# Milwaukee<sup>®</sup> M12 FUEL<sup>™</sup> 3/8<sup>™</sup> Extended Reach

- Slim head profile and extended neck provide users with the longest reach
- (1) M12 REDLITHIUM<sup>™</sup> 2.0 Battery,

# Milwaukee<sup>®</sup> M12<sup>™</sup> FUEL<sup>™</sup>

- 3/8" Ratchet 2 Battery Kit
- · Slim head profile provide users with the
- Includes: 2557-20, (1) M12 REDLITHIUM™ 2.0 Battery, M12 Charger, Carrying Case,



Milwauker

Milwaukee

Milwaukee

Milwaukee

# 3/8" POWER IMPACTS

## Milwaukee® M18 FUEL™ 3/8" Compact Impact Wrench Kits

Kits include: (1) M18 FUEL<sup>™</sup> Compact Impact Wrench, (2) M18<sup>™</sup> REDLITHIUM<sup>™</sup> XC5.0 Extended Capacity Battery Packs, (1) M18<sup>™</sup> & M12<sup>™</sup> Multi-Voltage Charger

DEWALT

- Friction ring ensures quick and easy socket changes
- Delivers up to 250 ft-lbs. of nut-busting torque 4-Mode drive control includes auto shut-off
- Only 4.8" in length for access in tight spaces
- Tri-LEDs to increase workspace visibility
- REDLINK PLUS<sup>™</sup> to prevent overloading

Milwaukee

# DEWALT<sup>®</sup> 20V MAX 3/8" Impact

- Includes (1) Impact Wrench, (2) 20V Li-Ion 3 Ah batteries, (1) Fast Charger and Kit Box
- · Hog ring anvil for quick and easy socket changes
- · 3 LED lights with 20-second delay after trigger release
- SBD DCF883M2

\$**159**99

# Milwaukee<sup>®</sup> M12 FUEL<sup>™</sup> 3/8<sup>™</sup> Right

- Angle Impact Wrench with Friction Ring Kit
- Up to 220 ft-lbs. of Nut-busting Torque
- 4-Mode DRIVE CONTROL<sup>™</sup> provides greater control over output speed and power.
- Compact design offers more access in tight spaces
- Includes: 2564-20 M12 FUEL<sup>™</sup> 3/8" Right Angle Impact Wrench, (2) M12<sup>™</sup> REDLITHIUM<sup>™</sup> CP2.0 Battery Pack (48-11-2420), (1) M12<sup>™</sup> Charger (48-59-2401), Contractor Bag

MLK 2564-22







# **POWER TOOLS**

# **1" POWER IMPACTS**

# Milwaukee<sup>®</sup> M18 FUEL<sup>™</sup> 1" D-Handle

- Milwaukee High Torque Impact Wrench w/ ONE-KEY<sup>™</sup> Kit POWERSTATE<sup>™</sup> Brushless Motor delivers up to 2,000 ft-lbs. Nut-Busting Torque, Making it the World's Most Powerful Cordless Impact Wrench
- 4-Mode DRIVE CONTROL<sup>™</sup> provides greater control over output speed and power · Unmatched Performance with the runtime to install Up To 200 1-1/4" Bolts on a
- single HIGH OUTPUT<sup>™</sup> HD12.0Ah battery

Milwaukee

COLUMN TO A REAL PROPERTY.

 (1) M18 FUEL<sup>™</sup> 1" D-Handle High Torque Impact Wrench w/ ONE-KEY<sup>™</sup> (2868-20), (2) M18 REDLITHIUM<sup>™</sup> HIGH OUTPUT<sup>™</sup> HD12.0 Battery Packs (48-11-1812), (1) M18<sup>™</sup> & M12<sup>™</sup> Rapid Charger (48-59-1808), (1) Tool-Free Adjustable Side Handle, (1) Lanyard Loop, (1) Contractor Bag

# \$177799 FINANCE IT

MLK 2868-22HD

#### Milwaukee<sup>®</sup> M18 FUEL<sup>™</sup> 1" D-Handle Ext. Anvil Milwaukee

- High Torque Impact Wrench w/ ONE-KEY<sup>™</sup> Kit
- · POWERSTATE<sup>™</sup> Brushless Motor delivers up to 2,000 ft-lbs. Nut-Busting Torque, Making it the World's Most Powerful Cordless Impact Wrench
- AUTO SHUT OFF<sup>™</sup> enabled through ONE-KEY<sup>™</sup> prevents over-torquing
- · Unmatched Performance with the runtime to service up to 120 lug nuts on a single HIGH OUTPUT<sup>™</sup> HD12.0Ah battery
- (1) M18 FUEL<sup>™</sup> 1" D-Handle High Torque Impact Wrench w/ ONE-KEY<sup>™</sup> (2869-20), (2) M18 REDLITHIUM™ HIGH OUTPUT™ HD12.0 Battery Packs (48-11-1812), (1) M18<sup>™</sup> & M12<sup>™</sup> Rapid Charger (48-59-1808), (1) Tool-Free Adjustable Side Handle, (1) Lanyard Loop, (1) Contractor Bag





# Milwaukee<sup>®</sup> M18 FUEL<sup>™</sup> 4-1/2"/5" Grinder

With Slide Switch Lock-On Kit Includes M18 FUEL<sup>™</sup> 4-1/2"/5" Grinder, (2) M18<sup>™</sup> RED LITHIUM HIGH OUTPUT<sup>™</sup> Battery Packs, Multi-Voltage Charger, Wheel Guard, and Carrying Case



# **POWER GRINDERS**

# Milwaukee<sup>®</sup> M18 FUEL<sup>™</sup> 4-1/2"/5" Grinder

Milwaukee

- With Slide Switch Lock-On Bare Tool · Delivers up to 135 cuts per charge
- · Slide switch reduces user fatigue
- · Compatible with all M18 batteries

NOTE: Battery not included MLK 2881-20

#### DEWALT<sup>®</sup> 4-1/2" Small Angle Grinder DEWALT

With One-Touch<sup>™</sup> Guard

- · Includes 2-position side handle and depressed centre wheel
- One-Touch<sup>™</sup> Guard and hex wrench
- · No Load Speed of 12,000 rpm

7.0 AC/DC Amps

SBD DWE4011

## Milwaukee<sup>®</sup> 4-1/2" Small Angle Grinder

- Featuring compact and lightweight design
- 7.0 Amp, 750 MWO Motor
- Built in advanced airflow system, including Debris Baffles and Multi-Port Exhaust

#### MLK 6130-33 \$**80**99 Milwaukee



# Milwaukee° M12 FUEL™ 1/4" Right Milwaukee **Angle Die Grinder**

- 0.3 HP Motor Output, Max RPM 25,000
- · 4-speed RPM control for safer operation
- 1/4" Collet, 1/8" compatible (Sold separately)
- Includes: 2485-20, (2) M12 REDLITHIUM<sup>™</sup> 2.0
- Batteries, M12 Charger, Carrying Case, (2) Wrench

MLK 2485-22

#### Milwaukee<sup>®</sup> M12 FUEL<sup>™</sup> 1/4<sup>™</sup> Right Milwaukee **Angle Die Grinder**

- 0.3 HP motor output, Max RPM 25,000
- 4-speed RPM control for safer operation
- 1/4" Collet, 1/8" compatible (Sold separately)

NOTE: Battery not included

MLK 2485-20



# BENCH GRINDERS

## JET<sup>®</sup> Heavy Duty Bench Grinder

- · Steel wheel covers with rear dust exhaust ports
- · Eye shields and spark guards for operator safety
- Includes coarse and medium grinding wheels

6" 1/3 HP - JET 240153 8" 1/2 HP JET 240154 7099



maukee

MARINELIEU

Please note finance payments vary with every transaction, based on transaction size, prevailing rates, credit history, and other factors. Terms may also vary. All programs subject to final approval by Affiliated Financial Services.

Tilwaukee

# **POWER TOOLS**



# **POWER & AIR TOOLS**

# MILWAUKEE® BATTERIES & CHARGING

# M18<sup>™</sup> RED LITHIUM<sup>™</sup> XC5.0 Starter Kit

 Includes M18<sup>™</sup> REDLITHIUM<sup>™</sup> XC5.0 Extended Capacity Battery and Multi-Voltage Charger





M18<sup>™</sup> RED LITHIUM<sup>™</sup> XC5.0 Extended Capacity Battery Pack

MLK 48-11-1850



M18<sup>™</sup> High Output XC6.0 Battery Single Pack MLK 48-11-1865



Milwaukee° M18<sup>™</sup> REDLITHIUM HIGH OUTPUT<sup>™</sup> XC8.0 Battery

- Most powerful M18<sup>™</sup> extended capacity battery
- · Onboard fuel gauge displays remaining run-time

Compatible with 175+ M18<sup>™</sup> cordless products



\$**Q 7**99

# DEWALT<sup>®</sup> 3/8" Air Ratchet

· Ergonomic handle with rubber cushion grip and touch control trigger SBD DWMT70776L



1/2" AIR IMPACTS

#### DEWALT<sup>®</sup> 1/2" Medium-Duty Air Impact Wrench · Heavy duty twin-hammer mechanism

- · Composite body with shock resistant housing bumpers to prevent scuffing
- · Adjustable power regulator

Ultimate Torque: 600 ft.-lbs.

SBD DWMT70774

# DEWALT

# Carquest<sup>®</sup> 1/2" Heavy-Duty Impact

Twin hammer clutch

Ultimate Torque: 425 ft.-Ibs.

- · Force feed lubrication Cushion grip
- Adjustable power regulator

# FOP 7418

# Milton<sup>®</sup> 1/4" NPT Polycarbonate Mini **Piggyback FR Duo**

- 1/4" NPT
- · Maximum 20 standard cubic feet per minute
- Operating temperature range of 40 degrees Fahrenheit to 120 degrees Fahrenheit
- · Maximum working pressure up to 150 pounds per square inch
- Polycarbonate bowl





Milton<sup>®</sup>NPT Mini Pressure Regulator

#### • 1/4" NTP • 1/8" NTP gage ports

· Maximum inlet pressure of 250 PSI · 25 standard cubic feet per minute









MIL S1145



# BLOW GUNS AND ACCESSORY KITS

Plews<sup>®</sup> 15 Piece Air Compressor Accessory Kit

nozzles and storage box

# • Tru-Match\* couplers and plugs, 23' x 1/4" poly recoil hose, dial tire gauge, blowgun kit with multiple nozzles , ball and tapered



# Plews<sup>®</sup> 20 Piece Air

#### **Compressor Accessory Kit** Includes 1/4" Body Couplers and Plugs, Ball-Foot Chuck, Dual-Foot Chuck, 50 PSI Tire Gauge. Thread Seal Tape, Blowgun Kit, Ball and Tapered Nozzles for inflating toys and recreational equipment and Storage Box

CPM 41-225

# **Plastic Pistol Grip Blowgun**

- · Lightweight plastic with ergonomic design
- Brass valving and bushing ensure long life CPM 18-325

\$**\_2**99

MILTON<sup>®</sup> AIR CHUCKS 1/4" FNPT Dual 1/4" Single **Head Air Chuck Head Air Chuck** 



# ZILLA<sup>™</sup> AIR HOSES REELS

# Flexzilla® Open Face, Retractable Air Hose Reel with Hose

· Features all steel construction and a multi-position guide arm

- · Four-way direction rollers allows the hose to be easily pulled from the reel 3/8" x 50'. 1/4" NPT
- LEG L8611FZ

#### Flexzilla<sup>®</sup> Enclosed Plastic Retractable Air Hose Reel with Hose

· Auto Retract/Latch Hose Mechanism - Simplifies every job by keeping excess hose out of the work space





















# **AIR HOSE & REELS**

#### LINCOLN LINCOLN<sup>®</sup> ALL-STEEL HOSE REELS

- · Features: all steel construction, spring-powered automatic recoil, 5-position adjustable outlet arm
- · 8-position ratchet gearing locks the reel at the desired hose length
- · Ball stop included

50' x 3/8" LIN 83753 50' x 1/2" LIN 83754

# Plews<sup>®</sup> Tru-Flate Hybrid Air Hose Reel

- · Vertical or Horizontal mount
- · Bend restrictors help keep hose from kinkings
- · Slow rewind spring helps retract air hose at a slower rate than most reels

50' x 1/4" CPM 587HR-TF



Size

3/8" x 25'

3/8" x 50'

1/2" x 50'

# AIR HOSES

Flexzilla<sup>®</sup> Air Hoses · Extreme all-weather flexibility (-40° to 140°F) · Won't kink under pressure Line Part

FLEXZILLA

FLEXZILLA

		FLONZALL
Part Number	Price	
HFZ3825YW2	\$36.99	Manmara da Are
HFZ3850YW2-N	\$60.99	And Inc. state in
HFZ1250YW3-N	\$84.99	ALL DA HE.

DLEWKS

# Flexzilla<sup>®</sup> Pro Air Hoses

NPT

1/4"

1/4"

3/8"

<ul> <li>Extreme all-</li> <li>Field repaira</li> </ul>			0° to 140°F) dized aircraft aluminu	ım fittings
Size	NPT	Line Code	Part Number	Price
3/8" x 50'	1/4"	LEG	HFZP3850YW2	\$78.99

**Code Number** 

1 FG

LEG

LEG

# Plews<sup>®</sup> Polyurethane Air Hose

Remains fl	exible and	lays flat at	extremely cold ter	nperatures	
Size	MNPT	Line Code	Part Number	Price	
1/2" x 50'	3/8"	CPM	573-50A	\$51.99	

PLEWS

# Plews<sup>®</sup> Ultra Air Hybrid Air Hose

<ul> <li>Ideal for general p</li> <li>Lighter in weight t</li> </ul>		tions <b>Example 1</b> more flexible than PVC	
	Line	Part	

Size	NPT	Code	Number	Price	des a
3/8" x 50'	1/4"	CPM	575-50A	\$33.99	

# **AIR HOSES**

# Plews<sup>®</sup> Rubber Air Hose

Ideal for rugged applications where hoses come in

contact wit	h concrete	or other roug	h surfaces	
Size	MNPT	Line Code	Part Number	Price
3/8" x 50'	1/4"	CPM	552-50AE	\$30.99

## Plews<sup>®</sup> Nylon Recoil Air Hose

Self-coiling hose stores itself when the job is finished Can be used with all air-powered equipment on the job site and in

#### garages, plants and service stations Swivel end fittings reduce hose twist

	0.				
Size	NPT	Line Code	Part Number	Price	
1/4" x 25'	1/4"	CPM	4-25E-TF	\$11.99	100 mg



# Plews<sup>®</sup> Air Hose Fittings, Plugs and Couplers

Type         Size         Quantity         Code         Part Number         Price           MNPT 1/4" I/M Plugs         1/4"         2         CPM         12-225-2         \$1.89           1/4" I/M Coupler/Plug Set         1/4"         1         CPM         13-201         \$4.99           T-Style 1/2" FNPT Coupler         1/2"         2         CPM         13-713         \$8.99		,				
1/4" I/M Coupler/Plug Set 1/4" 1 CPM 13-201 \$4.99	Туре	Size	Quantity			Price
	MNPT 1/4" I/M Plugs	1/4"	2	CPM	12-225-2	\$1.89
T-Style 1/2" FNPT Coupler 1/2" 2 CPM 13-713 <b>\$8.99</b>	1/4" I/M Coupler/Plug Set	1/4"	1	CPM	13-201	\$4.99
	T-Style 1/2" FNPT Coupler	1/2"	2	CPM	13-713	\$8.99

# Plews<sup>®</sup> Tru-Match<sup>™</sup>

Contains one (1) 1/4" Male Coupler, one (1) Female Coupler and two (2) Female Plugs and three (3) Male Plugs.

A-Style CPM 13-309G I/M-Style CPM 13-209R

Milton<sup>®</sup> 1/4" NPT 5-Piece M-Style Coupler and Plug Kit

Includes one 1/4" FNPT coupler, three 1/4" Max pressure 300 PSI

MNPT plugs and one 1/4" FNPT plug \$**12**99

60-Gallon

**FINANCE IT** 



# MEDIUM-DUTY AIR COMPRESSORS

Cast Iron - Twin Cylinder - Belt Drive - Oil Lubricated - Oil Level Sight Glass - ASME Certified Tanks

# 20-Gallon

- 135 Max PSI
- 1.6 RHP
- 6.2 CFM@40 PSI
- 5.3 CFM@90 PSI 120/240 Dual Volt
- Air Pressure Regulator, Gauges and Quick-Connect
- COM PP1682066.MN



• 155 Max PSI • 1.6 RHP

30-Gallon

- 6.2 CFM@40 PSI
- 5.3 CFM@90 PSI • 120/240 Dual Volt
- Air Pressure Regulator, Gauges
- & Ouick-Connect COM PLA1683066

 155 Max PSI • 37 RHP 13.4 CFM@40 PSI 11.5 CFM@90 PSI 240 Volt COM PLA3706056







**Toll Free** Help Line 1-888-895-4549

\* Please note finance payments vary with every transaction, based on transaction size, prevailing rates, credit history, and other factors. Terms may also vary. All programs subject to final approval by Affiliated Financial Services.



Couplers & Plugs Kits

**MIL S211** 

Powermate

Туре

**FNPT A-Style Couplers** 

**FNPT L-Style Couplers** 





SDI	- STANDA	MPRESS ARD DUTY AIR COMPRES	<u> </u>		2-Year Warranty	
Line Code	Part Number	SCFM @ Max. Pressure	HP	Voltage/ Phase	Tank Capacity (Gallons) H (Horiz.) V (Vertical)	
COUC						
DVR	IS5-10080V-03	18 SCFM @ 150 PSI	5 HP	230/60/1	80G V	100

ASME Approved Air Receivers, Cast Iron Compressor Pump, Totally Enclosed OSHA Belt Guard, Unloaded Starting, Ball Valve Air Outlet, Splash Lubrication

IS5-5580-03

IS7-10080-03

DVR

DVR

\* Contact your local store for pricing, **FINANCE IT** delivery cost, and availability

80G V

80G V

230/60/1

230/60/1

5 HP

7.5 HP

# HDI - HEAVY-DUTY INDUSTRIAL PISTON AIR COMPRESSORS

15.4 SCFM @ 150 PSI

22.7 SCFM @ 150 PSI

Line Code	Part Number	CFM@ 150 PSI	HP	Voltage/ Phase	Tank Capacity (Gallons) H (Horiz.) V (Vertical)
DVR	TAPV-5052-03MS	19.8 CFM	5 HP	230/60/1	80G V
DVR	TASV-5052-03MS	25.9 CFM	7.5 HP	230/60/1	80G V

Available with or without mounted and wired magnetic starter. Optional constant RUN-STOP-START controls. Duplex and other custom products available.

\* Contact your local store for pricing, **FINANCE IT** delivery cost, and availability

**2 Year Limited** 

Pump Warranty

7-Year Warranty

## **DeWALT**<sup>®</sup> DEWALT **INDUSTRIAL AIR COMPRESSOR**

Line Code	Part Number	SCFM @ Max. Pressure	Stage	HP	Voltage	Tank Capacity (Gallons) H (Horiz.) V (Vertical)
СОМ	DXCMLA3706056	11.5 SCFM @ 90 PSI	1	3.7 HP	230	60G V
СОМ	DXCMV5076055	13.5 SCFM @ 175 PSI	2	5 HP	230	60G V
СОМ	DXCMV5048055	17.0 SCFM @ 175 PSI	2	5 HP	230	80G V

Features a one-piece cast iron crankcase, thermally stable cast iron cylinder body, aluminum head and valve plate, automotive style bearings, durable Swedish stainless steel reed valves, an oil level sight glass, an easily accessible oil fill, and a 12 inch cast iron balanced flywheel

\* Contact your local store for pricing and availability

**FINANCE IT** 

DEWALT

# DEWALT<sup>®</sup> PORTABLE AIR COMPRESSORS

	SCFM @ Max. Pressur 5.7 SCFM @ 90 PSI and outlet for quick and easy es, quick coupler, on/off swit	1 1.9 Hl use. Equipped with	high flow regula	Tank Capacity (Gallons) H (Horiz.) V (Vertical) 30G V ator,	Price \$1499.99	TIAWAD
Contact your local store for pricing and availabilit		ch, wheels, and ha	nule with grip			
<b>Viilton<sup>®</sup> ISO 68 /</b> 2 Ounces Maintains viscosity in the 20° Fahrenheit to 440° F		Milte			system Premium ompressor Oil	SYSTEMS
High oxidation resistancel IIL 1002-32				SAE 20 4 Liter DVR PR-20-4 \$7199	rs SAE 30 4 Liters DVR PR-31-4 \$7199	
or DEV-40		or DEV-100			re Switch Kit	DVR SSK-9005U120150
WR PB-21177012	DVR PB-21177010	WR PB-21177013	SY	изтемs 115 - 175 psi	re Switch Kit	\$72.99







- · Unique hemispherical lens design provides a super-wide 70° clean, powerful beam with no hot spots or halos
- Sliding hooks and magnet (optional) allow highly flexible positioning in engine compartment or work area
- · Easy to replace lens shield protects lens and LEDS, replaces in minutes
- · Built Shop Tough with a no-slip grip and recessed on/off switch
- 10 plus years of reliable performance

#### Cliplight LED Rechargeable HEMImini<sup>™</sup>

- Super bright and compact light runs for 4 hours
- at 1000 lumens or for a full 8 hours at 500 lumens
- Powered by a single advanced LED and a smart lithium ion battery. Includes mini-USB charger



### HEMIPLUS<sup>™</sup> 2 Rechargeable Worklight

- Rechargeable LED worklight that runs 8+ continuous hours at  $\overline{600}$  lumens and 4+ hours with a full 1200 lumens of brightness
- · Powered by two high-powered LEDs and
- a lithium ion battery charged by mini USB



## Bayco<sup>®</sup> 60 LED Worklight BAYCO

- with Magnetic Hook
- · Includes (2) magnets and detachable magnetic hooks





# Bayco<sup>®</sup> 2-in-1 Rechargeable LED Worklight

- with Spotlight in Handle · Includes (2) built-in magnets and detachable magnetic hooks
- · Spotlight in the Handle has 6 LEDs





# LED WORKLIGHTS

#### Bayco<sup>®</sup> Nightstick Xtreme Lumens BAYCO NIGHT STICK Rechargeable LED Worklight

- Dual-brightness 600/225 lumens
- · 3 integrated magnets and detachable magnetic hook
- · Lithium-ion rechargeable battery
- · Includes both AC and DC power supply / charger
- BAY NSR2168R



## Bayco<sup>®</sup> LED Nightstick<sup>®</sup> NIGHT STICK

**Rechargeable 3-Functions:** 

- Flashlight, Floodlight, Dual Light
- · Features bright white LEDs 35,000 hour life
- · Impact and Chemical resistant
- · Removable hanger hook/folding stand and magnet for maximum utility · Home and car chargers included.

# BAY NSR-2492

57/99

# Cliplight Clipstrip<sup>™</sup> Aqua

#### **C**CLIPLIGHT Waterproof & Rechargeable Array LED Pocket Light

· Includes a 2200 mAh rechargeable lithium ion battery, belt clip and removable magnet



#### Energizer<sup>®</sup> Vision HD Headlamp

- · Works with 3 AAA batteries
- 4 modes
- Max: 300 Lumens **BFS HDB32E**

\$1599



#### Cliplight Clipstrip<sup>™</sup> Array LED Pocket Light CLIPLIGHT · Includes pivoting magnetic clip and 3 AAA batteries

Yellow SWL 111112



Camo SWL 111116

# \$**19**99

# AUTEL<sup>®</sup> MaxiVideo<sup>™</sup> Digital Inspection Videoscope AUTEL<sup>®</sup>

The MaxiVideo<sup>™</sup> features the ability to record still images and MPEG1 or MPEG2 videos on it's 3.5", full-colour LCD screen or live on a tv screen.

- · Wide camera viewing angles, high resolution 320 x 240 LCD screen
- · Internal Flash memory for storing images
- On-screen vertical and horizontal reverse
- 5X Digital zoom
- · Narrow probe diameters; 8.5mm or 5.5mm which fits most spark plug holes
- · White LED with Illumination control
- Built-in rechargeable Li-ion battery, for up to 2-3 hours of continuous use
- SD card slot
- · 5.5mm shaft, 3.5" LCD screen
- AIT MV400-55

Please note finance payments vary with every transaction, based on transaction size, prevailing rates, credit history, and other factors. Terms may also vary. All programs subject to final approval by Affiliated Financial Services.



Lighting



# **DIAGNOSTIC TOOLS**

# LAUNCH<sup>®</sup> X-431 Tech Pro-Line LAUNCH

- · The Launch Pro Line of diagnostic tools include vehicle coverage for over 30 makes, powerful special test functions, accurate and ultra-fast live data and graphing, along with module coding capabilities and Bluetooth wireless connectivity
- · Launch Pro line tools feature open Android platforms allowing 3rd party apps to be downloaded to the tablet
- Launch Pro line tools also feature remote diagnostics "GOLO" (sold separately) that allows a shop to remotely analyse customer vehicle data outside the shop - even thousands of miles away

#### PRO

- Drop-tested Android<sup>™</sup> based scan tool tablet
- with an IPS touch screen (8" PRO, 10.1" PRO 3) Extremely fast live data and graphing (8 graphs per page - PRO,
- 12 graphs per page PRO 3), 1-year software subscription, OBD-I proprietary cables and connectors in a moulded case

## LCH 301190226

# \$**1269**99

# Autel<sup>®</sup> MaxiDiag MD808 PRO Professional Scan Tool

- 4" 840 x 480 LED display, 400MHz Processor and rechargeable battery
- · 32MB memory / Micro SD Card Slot for up to 16GB (SD Card Not Included)
- · Affordable Service / All Systems Diagnostic
- · AutoVIN and AutoSCAN DTC detection
- · Read, test and Clear DTC for modules, freeze frame and live data
- Support OBDII protocols and test modes
- OLS, EPB, SBC, SAS, BMS and DPF
- DPF Forced Regen / Throttle Calibration
- Set inspection 1&2 service intervals
- · I/M readiness and component testing
- FREE Lifetime Software



# Autel<sup>®</sup> AutoLink<sup>®</sup> AL629 AUTEL

- 320 x 240 LED display
- · OBDII 16-Pin Cable
- · Updates thru USB cable, print via PC
- · Covers domestic, Asian and European Vehicle Manufacturers 1996 to present
- Auto VIN for quick DTC definitions
- · Read and erase DTCs for ABS, SRS, engine and transmission
- · Graph, record and playback live data and display freeze frame data
- · I/M emissions readiness
- Support all 10 OBDII test modes
- · Enhanced Mode 6 Diagnostics
- · Tests 0<sup>2</sup> monitor, on-board monitor, component and oxygen sensor
- FREE Lifetime Software and 1-Year Warranty



# Autel<sup>®</sup> AutoLink<sup>®</sup> AL529

- 320 x 240 LED display
- OBDII 16-Pin Cable
- · Updates thru USB cable, print via PC
- · Covers domestic, Asian and European Vehicle Manufacturers 1996 to present
- · Auto VIN for quick DTC definitions Read and erase DTCs for engine
- · Read enhanced powertrain codes on GM, Ford and Chrysler
- One-click I/M Readiness and LED Indicator
- Graph, record and playback live data and display freeze frame data



# Autel<sup>®</sup> AutoLink<sup>®</sup> AL329

- 320 x 240 LED display
- OBDII 16-pin cable
- Updates thru USB cable, print via PC Covers domestic, Asian and European Vehicle Manufacturers 1996 to present
- · Auto VIN for quick DTC definitions
- · Read and erase DTCs for engine

AIT AL329 \$5999

# Autel<sup>®</sup> MaxiCheck MX808 AUTEL

• 7" 1024px x 600px LCD touch screen, 4.4 Android OS, WiFi, 1.6 GHz Quad-Core processor and 500 mAH lithium-polymer battery

AUTEL

Indicator

Warranty

One-click I/M Readiness and LED

· Display live and freeze frame data

Support all 10 OBDII test modes

FREE Lifetime Software and 1-Year

STATISTICS.

1022 1024

- OBDII 16-Pin Cord
- 32GB SSD memory
- Graph, record and playback live data and view freeze frame data
- · MaxiSYS Suite Applications: MaxiFIX
- · Auto VIN and Auto SCAN technology to read,
- test and clear DTC for all modules
- Support OBDII protocols and test modes
- OLS, EPB, SBC, SAS, BMS, DPF, TPMS, IMMO
- · Set inspection 1 & 2 service intervals
- · I/M readiness and component testing
- FREE 1-Year Software and 1-Year Warranty



# AUTEL<sup>®</sup> MaxilM TABLETS

# Autel® MaxilM IM608 Key Programming Tablet

- 10" Touchscreen Android-based tablet
- Professional key programming with XP400 programmer
  - Advanced key and EDU/MCU
- programming functionality read/write
- Key read/write transponder data (96 bit)
- IC Card read/write Includes MaxiFlash J2534

AUTEL

- Pass-Thru Programming Device · Streamlined smart and expert
- key programming and IMMO Includes 1-Year software
- updates and warranty



# AIT IM608PR0KPA

AIT IM508

20

\* Contact your local store for pricing and availability FINANCE IT

## MaxilM IM508 Key Programming Tablet

- 7" Touchscreen Android-Based Tablet
- · Powerful Key Programming & IMMO Functionality
- All Systems Vehicle Diagnostics
- · Read PIN/CS (all key lost), key generation, key
- learning, remote learning
- Internal reliable 32GB Memory

# AUTEL

- Comprehensive Service Menu
- Includes the XP200 Key & Chip Programming
- Advanced maintenance services including EPB, DPF, SAS, Oil reset, BMS and TPMS sensor ID relearn
- · Includes 1-Year Software Updates and Warranty



\* Please note finance payments vary with every transaction, based on transaction size, prevailing rates, credit history, and other factors. Terms may also vary. All programs subject to final approval by Affiliated Financial Services.

100

AUTEL

Tests 0<sup>2</sup> monitor, on-board monitor, component

· Support all 10 OBDII test modes

· Enhanced Mode 6 Diagnostics

and O<sup>2</sup> sensor

FREE Lifetime Software

and 1-Year Warranty



# **DIAGNOSTIC TOOLS**

# **AUTEL<sup>®</sup> MAXISYS SCANNERS**



## Autel<sup>®</sup> MaxiSYS MS919

- 9.7" Touchscreen (1536px x 2048px) / Android 7.0 OS
- 2.3GHz+1.7GHz Octa-core Processor / 128GB Memory
- 15000mAH battery -8hrs Continuous Operation / 16MP Rear & 5MP Front Cameras
- · Repair Assist: Guided Procedures with DTC Analysis & Fault Code Solutions
- · Topology Mapping: All System Module Status Screen (on equipped vehicles)
- · Relevant Cases: Troubleshooting with Real Fix References / Repair Tips Video Library
- Includes Advanced VCMI Converged VCI and Oscilloscope
- FREE 1-Year Software and 1-Year Warranty



AIT MS919 \* Contact your local store

for pricing and availability

# FINANCE IT AUTEL

# AUTEL<sup>®</sup> Total Care 1-Year Software Updates AUTEL

- · Extends software subscription for additional 12 months
- · Ensures tablet has latest vehicle coverage: Make, Models and Years
- · No-Cost Battery and/or Tablet Replacement (excludes misuse and loss/theft)

Compatible Tablets MS906BT MS908S	AIT AIT	Part Number MS906BT1YRUPDAT MS9081YRUPDATE	\$849.99
MS908SP	AIT	MS908P1YRUPDATE	\$1499.99
MSElite	AIT	MSELITE1YRUPDAT	\$1299.99

# **AUTEL<sup>®</sup> MAXISYS SCANNERS**

# Autel<sup>®</sup> MaxiSYS MS909

- 9.7" Touchscreen (1536px x 2048px)
- 2.3GHz+1.7GHz Octa-core Processor / 128GB Memory
- · 15000mAh 8hrs Continuous Operation / 16MP Rear Camera & 5MP Front Camera Repair Assist: Guided Procedures with DTC Analysis & Fault Code Solutions
- Topology Mapping: All System Module Status Screen (on equipped vehicles) Relevant Cases: Troubleshooting with Real Fix References / Repair Tips Video Library
- Includes MaxiFlash VCI with J2534.
- RP1210, ISO 22900, D-PDU, DoIP/CAN FD & Mega CAN Protocols FREE 1-Year Software and
- 1-Year Warranty

#### AIT MS909

- \* Contact your local store
- for pricing and availability

**FINANCE IT** AUTE

#### Autel<sup>®</sup> MaxiSYS Ultra

- 12.9" Touchscreen (2732px x 2048px) / Android 7.0
- 2.3GHz+1.7GHz Octa-core Processor / 256GB Memory
- · 18000 MAH battery for 8 hours continuous operation / 16MP Rear camera and 5MP front camera
- Repair Assist: Guided Procedures with DTC Analysis & Fault Code Solutions
- Topology Mapping: all system module status screen (on equipped vehicles)
- Relevant Cases: Troubleshooting with real fix references / Repair tips video library
- Split screen display to view multiple functions at once
- ADAS Calibration software capable
- Includes Advanced VCMI
- Converged VCI and Oscilloscope Includes connector kit, carry case and 1 Year warranty/ software subscription



#### AIT MSULTRA

- \* Contact your local store for pricing and availability
- FINANCE IT AUTEL

# Autel<sup>®</sup> MaxiSys CV Commercial Vehicle Diagnostics

- 10" 1024 x 768 LCD touch screen, 4.0 Android OS, WiFi, 1.4 GHz Quad-Core processor and 11,000 mAH lithium-polymer battery
- Deutch 6-pin and 9-pin and probe set
- 32GB SSD memory
- 5-megapixel camera with flashlight
- J2534 MaxiFlash Elite
- MaxiSYS Suite Applications: MaxiFIX, Shop Manager and Remote Support
- Covers Class 1-9 Commercial Vehicles

Coverage: Agrale, Aisin, Allison, Autocar, Bendix, Boschauto, Capacity, Caterpillar, Cummins Detroit, Dodge, Eaton, Fiat, Ford, Foton, Freightliner, GMC, Great Wall, Hino, Hyundai International, Isuzu, Iveco, Kenworth, Kia, Mack Mercedes-Benz, Mitsubishi Fuso, MTU, MWM, Nissan, Paccar, Peterbilt, Power Stroke, Renault, Setra, Sterling, Toyota, UD, Volkswagen, Volvo, Wabco, Western Star, Workhorse, ZF Meritor

# AIT MS908CV pricing and availability

TOTA!

D) TOTAL

• SAE J1939 and SAE J1708

- Auto VIN and Auto SCAN technology
- · Access repair records and test data
- · 9 service reset features
- · Class 1-9 reset diesel emissions
- · Access all modules in all systems
- Bi-directional control
- · Advanced coding and adaptations • FREE 1-Year Software and 1-Year Warranty

29



# WHEEL BALANCERS



# Corghi EM9250-2D Wheel Balancer CompactLine

- Version with automatic input
- of wheel diameter and distance
- LED illuminator and laser line for easy adhesive counterweight application
- FSP-Smart Arm/automated balancing mode selection
- COR EM9250-2D

\* Contact your local store for pricing and availability FINANCE IT Max Rim Diameter: 10" - 28" External Max Wheel Width: 23.6" Max Tire Diameter: 44"

# Corghi EM9550-3D Wheel Balancer LaserLine

- Version with automatic input of
- wheel diameter, distance and width
- · LED illuminator and laser line for easy adhesive
- counterweight application
- · FSP-Smart Arm/automated balancing mode selection
- COR EM9550-3D \* Contact your local store for pricing and availability

**FINANCE IT** 

Max Rim Diameter: 10" - 28" External Max Wheel Width: 23.6" Max Tire Diameter: 44"

# Corghi EM9780C Wheel Balancer AutomaticLine

Radial and Lateral diagnostic modes

- Touchscreen interface
- Contactless detection of dimensions
- COR EM9780C
- \* Contact your local store for pricing and availability

**FINANCE IT** 



# D Corghi Artiglio 500-BP Tire Changer Leverless

 Centre-post Leverless Tire Changer designed for all vehicle applications
 Dynamic bead breaking device with dual bead breaker discs
 Machine designed for perfect ergonomics and versatility
 Integrated wheel lift
COR ARTI500-BP

\* Contact your local store

for pricing and availability

# Corghi A9222TI-DV-SX1 Tire Changer with Swing Arm

- 2 speed Inverter Motor
- Pneumatic bead presser to maintain bead in drop centre
- Turntable with two pneumatic cylinders capable of securely clamping all types of rims
   Monoblock clamping jaws for best long term performance and durability
   COR A9222TI-DV-SX1
- \* Contact your local store for pricing and availability

# Corghi A9824TI-DV-1000 Tire Changer with Swing Arm

- 2 speed Inverter Motor
- · Pneumatic bead presser to maintain bead in drop centre
- Turntable with two pneumatic cylinders capable of securely clamping all types of rims
   Lateral adjustment of bead breaker pad
- Monoblock clamping jaws for best long term performance and durability
- COR A9824TI-DV-1000 \* Contact your local store for pricing and availability

# Corghi A222TI-DV-300 Tire Changer with Swing Arm

- 2 speed Inverter Motor
- SP300 helper makes mounting and demounting operations quicker, more precise and safer
- Turntable with two pneumatic cylinders capable of securely clamping all types of rims
- Monoblock clamping jaws for best long term performance and durability

COR A222TI-DV-300

\* Contact your local store for pricing and availability



CORCHI

CORGH

CORGHI

**FINANCE IT** 

**FINANCE IT** 

**FINANCE IT** 

Max Rim Diameter: 10"-24" Max Rim Width: 3.5"-14"

Max Rim Diameter: 10"-22"

Max Rim Width: 3.5"-12.5"

Max Tire Diameter: 39.5"

Air Pressure: 145 lbs

Max Tire Diameter: 47"

Air Pressure: 150 lbs.

Max Rim Diameter: 10"-22"

Max Rim Width: 3.5"-12.5"

Max Tire Diameter: 42"

Air Pressure: 150 lbs.

\* Please note finance payments vary with every transaction, based on transaction size, prevailing rates, credit history, and other factors. Terms may also vary. All programs subject to final approval by Affiliated Financial Services.

Max Rim Diameter:

12" - 32" External

Max Wheel Width: 15"

Max Tire Diameter: 47"

# **& TIRE CHANGERS**



# 👩 John Bean<sup>®</sup> EEWB556AS Wheel Balancer 🛽 🖉 🖉 🖙 🕬

- · Intuitive Interface clearly marked with picture icons
- Accurate and Quick Clamping
- · Equipped with semi-automatic data entry for rim diameter and offset
- Extremely short balancing cycle of 4.5 seconds
- **JBN FFWB556AS**
- \* Contact your local store for pricing and availability FINANCE IT

#### John Bean<sup>®</sup> System II Swing-Arm Tire Changer M

- Swing-arm, compact footprint
- Twin cylinder clamping
- · Adjustable on-floor bead breaker shovel
- · Self-centering, adjustable clamping jaws
- Integrated pressure limiter

Max Rim Diameter: 10" - 24" Max Wheel Width: 12" Max Tire Diameter: 40"

Max Rim Diameter: 8" - 32"

Max Wheel Width: 15"

Max Tire Diameter: 42'

\* Contact your local store for pricing and availability FINANCE IT

# John Bean<sup>®</sup> EEWH589AUA Tire Changer with Swing Arm

- · Integrated pressure limiter stops air flow once pressure has reached 55 PSI
- · Adjustable four-jaw clamps grip securely and protect the wheel
- · Twin cylinder clamping provides uniform clamping pressure and increased power
- · Extra wheel protection to minimize wheel scratching.

#### **IBN FFWH589AUA**

JBN EEWH595AUA

\* Contact your local store for pricing and availability FINANCE IT



\* Please note finance payments vary with every transaction, based on transaction size, prevailing rates, credit history, and other factors. Terms may also vary. All programs subject to final approval by Affiliated Financial Services.

#### **COATS<sup>®</sup> RC SERIES** FOAts

- · Designed to work on a wide variety of applications, including virtually all OE fitments
  - Available with air or electric

60X J

- tabletop motor
- Includes set-up and training by a Authorized Coats Service Centre

#### Max Rim Diameter: 10" - 24" External, Max Rim Width: 10.5" Max Tire Diameter: 50"

9028 K

**H** RC-45E Rim Clamp<sup>®</sup> Tire Changer Electric

#### **FINANCE IT** COA 8560994901

\* Contact your local store for pricing and availability

RC-55 Rim Clamp\* Tire Changer with Robo-Arm, Electric

FINANCE IT COA 8560995001 \* Contact your local store for pricing and availability

# Coats<sup>®</sup> 60X Series Rim **Clamp<sup>®</sup> Tire Changers**

- FOAts
- · Upgraded features include: Advanced clamp positioning; oil injection system; Robo-Arm® ready tower; plastic chassis storage
- Max Rim Diameter: 6" - 24" External Max Rim Width: 15" Max Tire Diameter: 38"
- Advanced bead loosening option
- · Leverless upgrade adds the hybrid power Duckhead\* mount/ demount head and a swing arm lock and extra protective Duckhead® mount/demount head inserts
- COA 80060XEH1 Electric, Hand Operated
- Contact your local store
- for pricing and availability **FINANCE IT**

#### **Coats**° 9028 FNAts **Tilt-Back Tire Changer**

- Angled tilt-back for no interference on second bead removal
- Robo-Arm<sup>®</sup> helper device provides direct pressure to create a bead lock and keep the bead in the drop center during tire mount process
- · With its power devices, Tower Power, Taper rollers, pneumatic drop center and swing-in rollers, handle approximately 90% of the effort required to change the toughest tires
- · The power tower roller allows easy bead and rim lubrication
- (2) Lifting roller discs
- Best-in-class clamping range: 10" 24"
- COA 8009028
- \* Contact your local store for pricing and availability FINANCE IT

K

with Basic Accessory Set Max Rim Diameter: 10" - 24" Max Wheel Width: 15" Max Tire Diameter: 50"

#### **TIRE SERVICE** HUNTER TIRE CHANGERS HUNTER A TC37 В A Hunter TC37 Center-Clamp Tire Changer BUY NOW PAY LATER Powerful and traditional Standard polymer head LEASE TO OWN AND DON'T PAY FOR 90 DAYS\* Dual roller arms Manual indentation Standard press arm Max Rim Diameter: Optional wheel lift and side shovel 10" – 26" External HNT TC37 Max Rim Width: 15" Contact your local store for Max Tire Diameter: 46" **FINANCE IT** pricing and availability B Hunter TC39 **Center-Clamp Tire Changer** · Compact and capable · Leverless polymer head Dual roller arms · Manual indention · Standard press arm Max Rim Diameter: · Optional wheel lift and side shovel 10" - 26" External HNT TC39 Max Rim Width: 15" \* Contact your local store for Max Tire Diameter: 46" **FINANCE IT** pricing and availability C Hunter TC33 c TC33 D TCX50E Center-Clamp Tire Changer Floating 3-point arm · Standard polymer head PowerOut<sup>™</sup> bead loosener Max Rim Diameter: Built-in blast inflation 10" - 26" External HNT TC3300 Max Rim Width: 15" \* Contact your local store for Max Tire Diameter: 46" **FINANCE IT** pricing and availability Hunter TCX50E Table Top Expandable D **Tire Changer, Electric** · TCX50E conventional tire changer offers power and simplicity for most standard tires · Largest and easiest-to-use tabletop · All jaws adjust simultaneously for mistake-free clamping · Hi-grip jaw covers transmit mounting torque and protect wheels Diameter marks aid external clamping Max Rim Diameter: · Polished tabletop for easy cleanup 10" - 26" External HNT TCX50E Max Rim Width: 14-1/2" Max Tire Diameter: 43.3" \* Contact your local store for **FINANCE IT** pricing and availability Hunter TCX53E Enhanced Table Top **Expandable Tire Changer, Electric** · Easy -to-use-self adjusting tabletop. All jaws adjust simultaneously for mistake-free E TCX53E F TCX51E clamping and Hi-grip jaws with covers add mounting torque and protect wheels The 2-point bead press system eases clamping, demounting and mounting tough wheel and tire combinations Electric models come with a motor configured to run either 110V or 220V. In 220V mode the TCX53 tire changer generates more torque Expandable with optional wheel lift or storage shelf options (sold separately) Max Rim Diameter: 10" - 26" External HNT TCX53E Max Rim Width: 14" \* Contact your local store for Max Tire Diameter: 46" **FINANCE IT** pricing and availability Hunter TCX51E Table Top Expandable Tire Changer, Electric · Built-in adjustment clamping system The single point bead press system eases clamping, demounting and mounting tough wheels and tires. Electric models come with a 110V mode/220V mode motor · In 220V mode, the TCX51 tire changer generates more torque Max Rim Diameter: 10" - 26" External HNT TCX51E Max Rim Width: 14" \* Contact your local store for Max Tire Diameter: 46" **FINANCE IT** pricing and availability





# Hunter TCX57 Table Top Expandable **Tire Changer, Electric**

- The TCX57 brings leverless operation to a traditional rim clamp, side shovel tire changer
- · Additional capabilities include automatic swing-arm and patented bead press system

Bead press system guides bead into drop centre for mounting and demounting large diameter, runflat, reverse and all other difficult combinations HNT TCX57

HUNTER \* Contact your local store for pricing and availability FINANCE IT

#### Hunter 20-2045-1 Tire Changer HUNTER Wheel Lift Kit

Kit is for TCX500 family (TCX500, TCX505, TCX515, TCX535), TCX50 family (TCX50, TCX51, TCX53), and TCX57 family (TCX56, TCX57) tire changers

HNT 20-2045-1

\* Contact your local store for **FINANCE IT** pricing and availability



BUY NOW PAY LATER

# Coats<sup>®</sup> 80C Center Post Tire Changer Electric GOALS.

- · Brand-new centre post design for ease of use and minimized metal-to-metal contact
- Available in rugged 220V, 2hp electric motor or air powered
- Redesigned RoboRoller® device for direct pressure on tough assemblies
- Standard auxiliary bead sealer system

COA 80080CEH220

Max Rim Diameter: 10" - 30" Max Wheel Width: 15" Max Tire Diameter: 50"

\* Contact your local store for pricing and availability FINANCE IT

#### COATS® X-SERIES HINK

Max Rim Diameter: 6" - 24" External Max Rim Width: 15"

Max Tire Diameter: 38"

Upgraded features include: Advanced clamp positioning; oil injection system; Robo-Arm\* ready tower; plastic chassis storage Advanced bead loosening option

80X Rim Clamp<sup>®</sup> Tire Changer with Robo-Arm<sup>®</sup>, RoboRoller<sup>®</sup>, and Premium Accessory Set

- COA 80080XEH3 Electric (110v), Hand Operated \* Contact your local store for pricing and availability
- COA 80080XEH220 Electric(220v), Hand Operated Contact your local store for pricing and availability
- **FINANCE IT**

**FINANCE IT** 

# Coats<sup>®</sup> APS 3000 Leverless Tire Changer GOALS

- Leverless Duckhead<sup>®</sup> bead lifter eliminates traditional tire tools that can mar the surface due to application difficulty
- Robo-Arm® helper device assists in efficiently changing low profile or run flat tires
- Integrated wheel lift helps to lift heavy assemblies reducing both damage risk to expensive wheels and back strain
- · Two-speed electric motor provides total control with the option to maximize shop efficiency based on application difficulty
- · Individually operated power rollers provide easy bead loosening and assistance with mounting also demounts lower bead without a tire tool
- Center post design with smart lock allows for fast and easy wheel clamping

COA 800APS3000

\* Contact your local store for pricing and availability **FINANCE IT** 

## ■ John Bean® T1545T Tire Changer With PROspeed™ with Swing Arm

- Patented PROspeed<sup>™</sup> technology optimizes the torque applied to the wheel and automatically sets the maximum rotation speed of the wheel
- Integrated pressure limiter · Adjustable four-jaw clamps
- Twin cylinder clamping

JBN EEWH581AU1

\* Contact your local store for pricing and availability



Max Rim Diameter:

12" - 34" External


Max Rim Width: 16"

Max Tire Diameter: 47"

\* Please note finance payments vary with every transaction, based on transaction size, prevailing rates, credit history, and other factors. Terms may also vary. All programs subject to final approval by Affiliated Financial Services.

**FINANCE IT** 

Tire Service



# 🔊 John Bean° System IV-E Tilt Tower 🖉 🖉 🖉 **Tire Changer**

- · Tilt-Tower configuration pneumatically locks vertically and horizontally, reducing the possibility of harm to the rim or tire bead on low-profile and run flat wheels and maximizes ergonomic clearance for installing the tire on the turntable
- Integrated pressure limiter stops air flow once pressure has reached 55 PSI
- Adjustable four-jaw clamps grip securely and protect the wheel
- Twin cylinder clamping provides uniform clamping pressure and increased power Extra wheel protection minimizes wheel scratching.
- JBN EEWH514BE

\* Contact your local store for pricing and availability **FINANCE IT**  Max Rim Diameter: 10" - 24" External Max Rim Width: 15" Max Tire Diameter: 40"

# John Bean<sup>®</sup> T2545T Swing Arm Tire Changer with PROspeed<sup>™</sup>

- · Adjustable four-jaw clamping provided by self-centering nylon-covered clamps and twin-cylinder clamping power for uniform pressure around the rim
- Traditional on-floor bead breaker shovel with rim protector
- Pneumatic bead assist provides single-operator assistance in mounting/demounting process
- · PROspeed<sup>™</sup> technology automatically optimizes the torque applied to the wheel and sets the maximum rotation speed
- · Integrated pressure limiter stops the air flow once tire pressure reaches 55 PSI to prevent accidental over-inflation

JBN EEWH590AUB

\* Contact your local store **FINANCE IT** for pricing and availability

Max Rim Diameter: 8" - 32" Max Wheel Width: 21"

Max Tire Diameter: 42"

Max Rim Diameter:

Max Rim Width: 2" - 20"

Max Tire Diameter: 44"

8" - 30" External

#### **COATS® WHEEL BALANCERS** FOALS

# c 1600 Wheel Balancer

- with Direct Drive and Pro Balance<sup>™</sup> Technology
- Offers all of the 1500 features and adds ProBalance Technology<sup>™</sup>
- Calculates precise corrective weight amounts and placement locations, and a touchscreen display

COA 80016003D

\* Contact your local store for pricing and availability **FINANCE IT** 

# D 1500 Wheel Balancer

- with Direct Drive
- · Powered by Direct Drive, the motor and spindle are combined into a single assembly that always stays calibrated to zero
- Laser Guided Operation calculates precise corrective weight amounts and placement locations
- Static-On-Screen® simultaneously displays both static and dynamic unbalance data
- Stop & Lock assembly locks in place at proper weight placement location
- 8 Balancing modes and automatic 3-D data entry
- COA 80015003D
- \* Contact your local store **FINANCE IT** for pricing and availability

# 1300 Wheel Balancer

- with Direct Drive
- · STATIC-ON-SCREEN\* simultaneously displays both static and dynamic unbalance data
- · 2D AUTOMATIC DATA ENTRY Offers automatic data entry of distance and diameter.
- · BEHIND-THE-SPOKE mode allows you to hide the Tape-A-Weight behind the spokes of a decorative wheel quickly and easily.

COA 80013002D Contact your local store

for pricing and availability FINANCE IT

## 885 Wheel Balancer

- · Automatic 2D data entry on wheel diameter and offset measurement
- · Direct Tape-A-Weight® placement with audible beep guides users to perfect placement
- Auto Start Hood starts balancing cycle when hood is lowered
- COA 800885
- Contact your local store **FINANCE IT** for pricing and availability

Max Rim Diameter: 10" - 30" External Max Rim Width: 2" - 16" Max Tire Diameter: 38"

\* Please note finance payments vary with every transaction, based on transaction size, prevailing rates, credit history, and other factors. Terms may also vary. All programs subject to final approval by Affiliated Financial Services.

Max Rim Diameter: 8" – 30" External Max Rim Width: 2" - 20" Max Tire Diameter: 44"

Max Rim Diameter:

Max Rim Width: 2" - 20"

Max Tire Diameter: 44"

8" - 30" External



reducing the opportunity for chasing weight

rim cleaning and weight positioning

the wheel guard is lowered

JBN EEWB568AP

JBN EEWB569AP

reducing the opportunity for chasing weight

wheel guard is lowered

dimensions

JBN EEWB581APC





# 400 J EEWB562AL

Tire Service

#### Hunter Road Force<sup>®</sup> HUNTE Κ Elite Wheel Balancer

- Perform a Road Force<sup>®</sup> test and balance faster than any traditional balancer
- Eliminate error opportunities with the patented vision system · Solve vibration problems and provide the "new car ride" using the diagnostic load roller
- Ensure proper centering with patented automatic CenteringCheck\*
- Maximize efficiency using SmartWeight® technology
- · True self-calibration with patented eCal auto-calibration

HNT RFE00 \* Contact your local store for pricing and availability **FINANCE IT** 

Max Rim Diameter: 10" – 30" External Max Rim Width: 1.5" - 20.5"



Max Tire Diameter: 40"





**BUY NOW** PAY LATER LEASE TO OWN AND DON'T PAY FOR 90 DAYS\*

10" - 28" External Max Wheel Width: 23.6" Max Tire Diameter: 44

Max Rim Diameter: Max Tire Diameter: 42"

FINANCE IT \* Contact your local store for pricing and availability

# John Bean<sup>®</sup> B400L Wheel Balancer

· Short start-stop cycle time: 4.5 seconds (15" rim)

easyWEIGHT<sup>™</sup> pinpoint laser identifies exact weight placement location for increased accuracy and efficiency

JOHN BEAN® WHEEL BALANCERS

easyWEIGHT<sup>™</sup> pinpoint laser identifies exact weight placement location for increased accuracy and efficiency

· easyALU<sup>™</sup> uses the gauge arm to enter rim dimensions and automatically selects the weight balancing mode

Smart Sonar<sup>™</sup> automatically calculates wheel width and detects offset; balancing cycle starts as soon as the

· Patented automatic Power Clamp<sup>™</sup> electromechanically clamps the wheel accurately with constant force,

Multi-user function allows two operators to use the balancer simultaneously and quickly recall their rim

· Touchscreen with advanced user interface for easy mode selection and built-in LED rim lighting system aids

easyWEIGHT<sup>™</sup> pinpoint laser identifies exact weight placement location for increased accuracy and efficiency

· easyALU<sup>™</sup> uses the gauge arm to enter rim dimensions and automatically selects the weight balancing mode

· Patented automatic Power Clamp<sup>™</sup> electromechanically clamps the wheel accurately with constant force,

Smart Sonar™ automatically calculates wheel width and detects offset; balancing cycle starts as soon as

Stop-in-Position feature where the operator only has to touch the amount of unbalance on the screen and

**G** John Bean<sup>®</sup> B340P General Service Wheel Balancer

\* Contact your local store for pricing and availability FINANCE IT

John Bean<sup>®</sup> B600 General Service Wheel Balancer

\* Contact your local store for pricing and availability FINANCE IT

· Torque-controlled Power Clamp device - fast and accurate clamping of the wheel

John Bean<sup>®</sup> EEWB569AP Wheel Balancer · Intuitive Interface clearly marked with picture icons

the wheel is automatically indexed to the correction position

- · easyALU<sup>™</sup> uses the gauge arm to enter rim dimensions and automatically selects the weight balancing mode · Smart Sonar<sup>™</sup> automatically calculates wheel width and detects offset; balancing cycle starts as soon as
- the wheel guard is lowered
- QuickBal for reduced measurement time

QuickBal for reduced measurement time

· Short start-stop cycle time: 4.5 seconds (15" rim)

# JBN EEWB562AL

\* Contact your local store for pricing and availability

# **FINANCE IT**

\* Please note finance payments vary with every transaction, based on transaction size, prevailing rates, credit history, and other factors. Terms may also vary. All programs subject to final approval by Affiliated Financial Services.

Max Rim Diameter: 8" - 32"

Max Wheel Width: 21"

Max Tire Diameter: 42"





Max Rim Diameter:

10" - 28" External

Max Wheel Width: 23.6"

Max Tire Diameter: 44

SWP97





SWP98

# John Bean<sup>®</sup>9800 Heavy-Duty Wheel Balancer

- · Designed to balance truck, bus, RV and automobile wheel and tire assemblies
- · Pneumatic wheel lift aids in the proper wheel mounting and reduces related strains caused by lifting heavy tires
- Semi-automatic data entry inputs wheel diameter and distance utilizing the inner auto-assist data input arm, eliminating errors
- Operator can recalibrate the balancer in two easy steps, ensuring accuracy while saving costly service calls.

#### JBN EEWB543AW

\* Contact your local store for **FINANCE IT** pricing and availability

Max Rim Diameter: 8" - 30" External Max Rim Width: 26" Max Tire Diameter: 51"

# HUNTER SMARTWEIGHT<sup>®</sup> PRO WHEEL BALANCERS

IUNTER

External Max Rim Width: 20" Max Tire Diameter: 38"

- · Hunter's wheel balancers feature patented SmartWeight® technology built to improve balance, minimize weight usage and maximize productivity Max Rim Diameter: 10" - 30"
- Hunter wheel balancers are HunterNet® 2 capable, allowing you to track and manage your data from results to revenue to return on investment

B SmartWeight<sup>®</sup> Pro SWP77

 HammerHead® Top-Dead-Center Laser
 Connected to HunterNet® 2 HNT SWP77

\* Contact your local store for pricing and availability FINANCE IT

## C SmartWeight<sup>®</sup> Pro SWP78

· HammerHead\* Top-Dead-Center Laser

Wheel Lift System

HNT SWP78

\* Contact your local store for pricing and availability FINANCE IT

## SmartWeight<sup>®</sup> Pro SWP97

- HammerHead<sup>®</sup> Top-Dead-Center Laser
- · Speedclamp for faster wheel mounting and setup
- HNT SWP97

# SmartWeight<sup>®</sup> Pro SWP98

- HammerHead\* Top-Dead-Center Laser
- · Wheel Lift System

1185

# **Coats**<sup>®</sup> 1185 110V Wheel Balancer · Color LCD video display · Laser weight placement guidance · Live position indexing guidance • 110V power, can be plugged in anywhere · Auto start hood

· Space saving design

Max Rim Diameter: 10 - 30" Max Rim Width: 2" - 16" Max Tire Diameter: 38"

COA 8001185 \* Contact your local store for pricing and availability



\* Please note finance payments vary with every transaction, based on transaction size, prevailing rates, credit history, and other factors. Terms may also vary. All programs subject to final approval by Affiliated Financial Services.



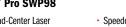
and a

- \* Contact your local store for pricing and availability FINANCE IT

**F** 1185

- · Connected to HunterNet® 2

· Connected to HunterNet® 2



- HNT SWP98
- \* Contact your local store for pricing and availability FINANCE IT



#### · Speedclamp for faster wheel mounting and setup · Connected to HunterNet® 2

# TIRE SERVICE







### Corghi Artiglio Master 28A **Contactless Tire Changer**



- with Pneumatic Wheel Clamping Center-post Touchless Tire Changer designed for all vehicle applications
- Dynamic bead breaking device with dual bead breaker discs
- SMART Corghi System allows you to never touch the rim during any of the work phases.
- · Integrated premium wheel lift

Pneumatic automatic wheel clamping system

COR ARTIGLIO MASTER 28

Contact your local store for

**FINANCE IT** pricing and availability

### 🖬 Corghi AM5000 Artiglio 5000 Contactless **Tire Changer**

- Centre-post touchless tire changer designed for all vehicle applications
- Dynamic bead breaking device with dual bead breaker discs
- Machine designed for perfect ergonomics and versatility
- Integrated wheel lifter and pneumatic bead presser
- Power requirements 120V/1PH/60HZ
- **COR AM5000**
- Contact your local store for pricing and availability FINANCE IT

# BASELINE<sup>™</sup> 300/350 COMBO BASELINE<sup>™</sup>

### Get Started with Baseline<sup>™</sup> - Tire Changer

- BaseLine is the ideal tire changer for a low-volume Handles both steel and alloy wheels shop that is looking for a durable, entry-level changer to change the majority of OE fitments
  - · Includes access to an extensive Factory
    - Authorized service network

### Wheel Balancer

- Features 8 balancing modes, pedal brake system, and LED touch
- panel display Includes access to an extensive Factory Authorized service network

# **300** Tire Changer

### COA 85002300C

- \* Contact your local store
  - FINANCE IT for pricing and availability
- **300 Tire Changer With**

**350 Manual Wheel Balancer Combo** 

COA 8500300350

**FINANCE IT** \* Contact your local store for pricing and availability

### John Bean<sup>®</sup> V2100 Imaging Wheel Aligner

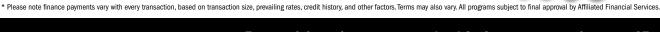
- · Next-gen user interface with intelligent, predictive alignment flow: quick access to vehicle history from home screen, manual vehicle selection by VIN and with optional VIN scanner, full-color graphic display
- Video-speed cameras constantly monitor the alignment and provide critical information throughout the process; patented VODI<sup>™</sup> (Vehicle Orientation Directional Indicator) guides measuring process and
- reduces trips from vehicle to aligner
- · Two- or four-wheel alignment capability
- · Passive front and rear targets
- Online connectivity automatically downloads specification and software updates and allows remote diagnostics for service

JBN EEWA541G

\* Contact your local store for pricing and availability FINANCE IT

Hunter BullsEye Collet & Storage Kit · For SmartWeight Touch-series wheel balancers HNT BULLSEYE





000

Max Rim Diameter: 12"-28" Max Rim Width: 16" Max Tire Diameter: 43" 120V/1PH/60HZ

HIRH

**Tire Service** 

Max Rim Diameter: 13"-28" Max Rim Width: 15"

Max Tire Diameter: 47"

Balancer Max Rim Diameter: 34" Max Rim Width: 20" Max Tire Diameter: 42"

**Tire Changer** 

Max Rim Diameter: 10" - 24" External, Max Rim Width: 10" Max Tire Diameter: 38"

37 For more information, contact your local CarQuest representative.

# TIRE SERVICE





### CHEETAH<sup>®</sup> BEAD SEATERS T.S.I. S.S.G.

- · Makes seating the most difficult bead not only safe but simple, fast and economical
- · Designed for commercial use on all tires from small 4" to 24-1/2" truck tires
- 1-1/2" tank opening allows use of the optional Magnum I
- barrel giving added "spread" of the discharge
- · A simple charge of the tank and you are ready to go
- · ASME certified steel tank

5-Gallon

TSI CH-5



**10-Gallon** 

TSI CH-10





- Corghi user friendly graphics with ergonomic worktop
- High-resolution light target
- · Drive on assistant for safe manouvering in the workshop without additional operator or mirror
- · High resolution HI-Q last generation camera for machine vision with optimized monolithic optics,
- integrated LPF filter and light operational indications
- New integrated lift with wormgear and safety system

COR EXACTLINEARPLUS

\* Contact your local store for pricing and availability FINANCE IT

# Hunter Presto<sup>®</sup> PA200 Alignment System

- · Conventional towerless based system
- · Combines Hunter's DSP700 wireless alignment sensors and sturdy self-centring clamps with powerful software

Duckhead<sup>®</sup> Mount/ Demount Head Plastic

Coats<sup>®</sup> Paste Tire Lube 7.7 lbs.

Coats<sup>®</sup> Light Truck Cone Kit (40mm)

Improved Light Truck Front Cone Kit, 40mm I.D., Double Sided Cone & Metal Backing

COA 81837101 \$54.99

COA 8113277C **\$469.99** 

Plate, Range: 4.80"-6.80"

COA 8184432 \$69.99

- · Provides accurate 14-point live alignment readings quickly
- · Provides graphical and technical printouts

HNT PRESTO

\* Contact your local store for pricing and availability FINANCE IT

# Hunter Pronto III<sup>®</sup> PA200 Alignment System

- · Compact mobile cabinet
- · HawkEye\* digital imaging technology allows shops to perform
- alignments on the floor or at any lift height
- 24" LCD display, color printer
- · Provides graphical and technical printouts

HNT PRONTO-III

Contact your local store for pricing and availability

HUNTEF

### **COATS® TIRE CHANGER &** FOALS **BALANCER ACCESSORIES** Coats<sup>®</sup> High Spoke

Coats<sup>®</sup> Plastic Inserts for 182788 Metal Duckhead® **Mount/Demount Head** COA 182961

# 11.99

Coats° Nylon Duckhead° **Mount/Demount Head** Plastic



Coats<sup>®</sup> Quilted Clamp Socks Rim Protectors - 10 pack COA 8183604

S64.99

Coats<sup>®</sup> Lube Bottle - For Rim Clamp<sup>®</sup> Tire Changers COA 81062591 **\$12.99** 

# MILTON<sup>®</sup> VALVE INSERTION TOOLS

Milton<sup>®</sup> Valve Insertion Tool

· For installation or removal of snap in type tubeless tire valves



### Milton<sup>®</sup> Valve Core Removal and Insertion Tool

- · Works with both standard and large bore valves
- Overall length of 5"
- · 3" molded handle



# **TPMS SERVICE/BRAKE BLEEDING**

# TIRE GAUGES

Milton<sup>®</sup> Inflator Gauges

MIL \$506



\$7499 <u>Milton</u>

#### Milton<sup>®</sup> EXELAIR<sup>™</sup> Analogue Pistol Grip Tire Inflator/ MILTON Deflator Gauge - 13" Air Hose and Easy-Clip Chuck

- Pre-calibrated; 4 units of measure: PSI (0-150), kPa (0-1000), kg/cm2(0-10) + Bar (0-10) Steel inflation trigger with deflate button
- in case of overshot tire pressure
- · Clip directly to tire valve to adjust pressure for easy inflation with 1 hand
- Includes gauge, rubber boot, deflate button, 13" hose, easy-clip chuck (for standard/schrader valves), hang loop MIL EX0500P



### Milton<sup>®</sup> Air/Water-Filled Tire Pencil Pressure Gauge

· For tractor or air/water-filled tires, and handy in cold temperature weather conditions. PSI (5-50, 1-lb. increments) and kPa (40-350, 10-kPa increments). MII \$928



# Milton<sup>®</sup> 8-1/4" Valve Stem Extensions

10

- · Two pack of Saf-T-Flate RV valve stem extensions
- Standard bore Maximum 150 PSI

MIL \$400-6

# TIRE STUD INSERTION

### **Bruno Wessel Tire Stud Installation Tool**

- · The standard of the industry.
- · Automatic, lightweight, easy to use and maintain
- Handles TSMI #11-17 stud sizes

**BRN TSIT-9** \$**469**99

### Bruno Wessel Car and Light Truck Tire Studs 1000 per box



T.S.M.I #12 8.8 x 11 Passenger Stud **BRN TSMI-12** 





# Autel<sup>®</sup> MaxiTPMS<sup>®</sup> TS408 Kit AUTEL

- Water resistant 320 x 240 LED display and 3200 mAh lithium-polymer battery
- · Includes USB cable, charging cord, magnet and carrying case MX-Sensors
- · Updates via USB Cable, print via PC
- · Read and activate 315 MHz and 433 MHz sensors
- On-tool relearn procedures
- 3 MX-Sensor programming options
- · Displays sensor ID, battery condition and Psi
- FREE Lifetime Software and 1-Year Warranty

AIT TS408 \$**100**99

# BRAKE BLEEDING

- Mityvac<sup>®</sup> Pressure Bleed System Includes seven (7) master cylinder adapters
- to connect to most domestic, Asian and European cars and light trucks
- Large 5 litre fluid capacity
- Fluid is dispensed under pressure for smooth continual flow
- Utilizes push-to-connect, quick-change style accessory connections

LIN MV6840 -Mityvac:

### Mityvac<sup>®</sup> Automotive Test & Brake Bleed Kit

Includes a comfortable ergonomic handle design, one-finger lever vacuum release, includes durable, accurate gearless diaphragm style vacuum gauge with pinned connection for 360° rotation. field serviceable - service parts and kits available







LIFTING & SUPPORT		
	<ul> <li>Separate Sector S</li></ul>	Rise: 78-1/8" Overall Height: 175" Overall Width: 139-3/4" Drive Through: 103" Arm Reach: 35-3/4"-54-1/2"
	<ul> <li>True symmetrical column design</li> <li>Standard 2-stage arms with flip-up FA adapters</li> <li>One-piece columns have a "Double S" design for max strength</li> </ul>	
Spons       Spons         Sp	<ul> <li>Available in Red or Blue</li> <li>DOV SP010 <ul> <li>Contact your local store for pricing and availability</li> </ul> </li> <li>FINANCE IT <ul> <li>Rotary<sup>o</sup> SPOA10 Asymmetric 10,000 lb.</li> </ul> </li> <li>True asymmetric design rotates the columns 30° allowing vehicle doors to open fully</li> <li>Standard 2-stage arms with flip-up FA adapters</li> <li>One-piece columns have a "Double S" design for max strength</li> <li>Available in Red or Blue</li> </ul> <li>DOV SPOA10 <ul> <li>Contact your local store for pricing and availability</li> </ul> </li>	Rise: 78-1/8" Overall Height: 140-1/2" Overall Width: 137-1/2" Drive Through: 102-1/2" Front Arm Reach: 31"-54" Rear Arm Reach: 31"- 54" Rear Arm Reach: 31"- 54" Overall Height: 140-1/2" Overall Height: 140-1/2" Overall Width: 137-3/8" Drive Through: 95-1/4" Front Arm Reach: 24" - 40-3/4" Rear Arm Reach: 40-1/4"-61"
	• With 3-Stage Trio Arms • All the features of the SPOA10 but with round polymer pad RA adapters which thread-up to allow protection of the vehicle underbody components • Available in Red or Blue DOV SPOA10RA	Rise: 78-1/4" Overall Height: 140-1/2" Overall Width: 137-3/8" Drive Through: 95-1/4"
	<ul> <li>* Contact your local store for pricing and availability</li> <li>Coats* 4TV21NSR1 2-in-1 CLACS.</li> <li>0 Coats* 4TV21NSR1 2-in-1 CLACS.</li> <li>1,0000 lb.</li> <li>• Three piece, offset 2 in 1 Arms front and rear for asymmetric and symmetric loading.</li> <li>• Non Fatigue Cables and Pulleys</li> <li>• Up to 20% heavier than many competitors for a stronger and more stable structure</li> <li>• Steel components are wheel-a-brator shot blasted and acid washed before "double bake" powder coat finish is applied</li> <li>• Rubber door bumpers are mounted on the face of both lifting carriages to reduce door damage</li> <li>• Rubber mounting grommets reduce unit noise to less than 75 decibels</li> </ul>	Rise: 76" Overall Width: 135-1/2" Overall Width: 135-1/2" Overall Height: 138" Drive Thru Clearance: 112-3/4" Arm Reach MinMax.: Front: 19-3/4" - 42" Rear: 35"- 60"

\* Please note finance payments vary with every transaction, based on transaction size, prevailing rates, credit history, and other factors. Terms may also vary. All programs subject to final approval by Affiliated Financial Services.

# **LIFTING & SUPPORT**



# G |10 **F** F10 FORWARDLIFT

FORWARD



# 2-POST SERVICE LIFTS

- **Rotary<sup>®</sup> Heavy Duty Symmetric** 12,000 Lb. Lift
- · Truck adapters with stackable inserts for added reach
- Front and rear 3-stage arms
- Available in alternate height configurations

### DOV SP012-TA

\* Contact your local store for **FINANCE IT** pricing and availability

### Forward Lift<sup>®</sup> F10 10,000 lb. Lift

- · Features 3-stage front arms for Symmetric and Asymmetric lifting
- 2-stage rear arms
- Low 3-5/8" adapter height
- Direct pull cylinders
- Closed loop hydraulic system
- · Includes 3-1/2", and 5" adapter extensions
- · Available in red and blue

### Blue

DOV F10

pricing and availability

#### Forward Lift<sup>®</sup> I10 G 10.000 lb. Lift

FORWARDLIET~

FORWARDLIFT~

- Spot Rite front arms with 90° bend to clear front tires
- Single point release allows locks release on each column at one location
- · Designed for raising most passenger cars, trucks, and vans
- Truck adapters included

### Blue

**DOV 110** Contact your local store for

pricing and availability

### **FINANCE IT**

#### John Bean<sup>®</sup> EELR532A H )

- 10.000 lb. · Vehicles can be positioned and lifted
- symmetrically or asymmetrically
- Power column can be arranged on either the driver or the passenger side
- · Vehicle protection with padded overhead shut off

### JBN EELR532A

\* Contact your local store for pricing and availability

**FINANCE IT** 

# CHAIN HOISTS

### JET° Standard and Lever VLP Series

**Chain Hoists** · Grade 80 load chain.

- · Top and bottom safety hooks bend slowly to warn of overloads
- · Load tested to 150% of rated capacity with certificate
- · Meets ASME standards





Rise: 76" Overall Height: 143" Overall Width: 131" Drive Through: 99" Arm Reach: 24-1/2" - 44-3/8"

Rise: 76" Overall Height: 143" Overall Width: 131" or optional 137" Drive Through: 99" or optional 105"

### John Beam

Rise: 77-3/4" Overall Height: 147-1/2" Overall Width: 131-3/4" Drive Through: 98-3/8" Front Arm Reach: 21-3/4"- 39-1/4" Rear Arm Reach: 38-1/4"- 55-3/8"





\* Contact your local store for **FINANCE IT** 

# **LIFTING & SUPPORT**







### Longer Slip Plates, (2) 9,000 LB Rolling Jacks and (2) Stainless Steel Turning Radius Gauges standard.

# **4-POST SERVICE LIFTS**

A John Bean<sup>®</sup> EELR506APKG 4-Post 15,000 Lb. Lift

- · Extended rear column drive-on clearance allows dual-wheel trucks to drive on without interference
- · Ultra-low-profile allows "easy-on" approach angle for low-profile vehicles, lowered height just 8"
- Extra-long 100" rear slip plates for improved 4-wheel alignment capability for long and short wheelbase vehicles
- Open front cross beam allows easy access to service areas for hassle-free adjustments and repairs
- · Ultra-wide ramps with anti-slip textured surface ramps
- Cartridge-based locking and cable brake system for ease of maintenance

### JBN EELR506APKG

Contact your local store for pricing and availability

# **FINANCE IT**

Rise: 78" Overall Length: 277" Overall Width: 142" Drive-On Clearance: 120" Runway Width: 26"

### **Rotary<sup>®</sup> Open Front Alignment Rack**

- в 4-Post 14,000 Lb. Lift
- (2) 7,000 lbs. Capacity Rolling Jacks Open-End Design
- Dual Function Sentinel Lock<sup>™</sup> System
   Stainless Steel Radius Gauges
- Air Filter/Regulator/Lubricator
- Single Piece Non-Welded Runway
- With Tracks For Rolling Jacks
- Internal Airline

### · Rear Slip Plates · Compatible With The New Technology

Alignment Systems On The Market Today

**FINANCE IT** 



Rise: 78 3/4" Overall Length: 253" Overall Width: 140" Drive Through: 116 1/4" Runway Width: 20"

### DOV AR014I

\* Contact your local store for pricing and availability

#### Rotary<sup>®</sup> AR18 Heavy Duty Drive-On C Alignment Lift 4-Post 18,000 Lb.

- · The AR18 lift comes standard with two carbon steel turning radius gauges roll back bar allows the gauges to be placed in the front or back of the slot while keeping a flat runway surface
- Longer slip plate designed to accommodate a greater wheelbase range for two and four wheel alignments
- · Comes standard with two 9,000 lbs. capacity rolling jacks.
- · Single point lock release that releases all four columns at the same time.
- · Cylinders are hidden under runway



### Rise: 68" Overall Width: 138" Overall Length: 274" Runway Width: 22" Width Between

DOV AR18

\* Contact your local store for **FINANCE IT** 

pricing and availability

## DieHard<sup>®</sup> Engine Leveler DieHard

- 1,500 lb. Capacity
- · Allows the centre of gravity to be easily changed while working on the engine

### EQP DH20009

# DieHard® Steel Wheel Chocks DieHard

Set of 2 EQP DH20024 <u>199</u>





\* Please note finance payments vary with every transaction, based on transaction size, prevailing rates, credit history, and other factors. Terms may also vary. All programs subject to final approval by Affiliated Financial Services.

- Multi-position lock components allow lift to be level at any lock position



Runways: 43" - 46"

# **LIFTING & SUPPORT**



### DForward Lift<sup>®</sup> 6,000 lb. Mid-Rise Lift FORWARDURT

- · Surface mounted frame contact lift with 115V power unit
- · (4) Metal screw and saddle adapters with mounted rubber pads
- · The mid-rise lift is excellent for low ceilings or adding a bay for seasonal increases in business

**FINANCE IT** 

- · Max. lifting height with adapters 52"
- Fast operation 20-30 seconds
- · Portable and easy to move
- · Provides good working height for tires, brakes and body repairs
- · Power unit stand included

DOV 6000MRL

\* Contact your local store for pricing and availability

# SERVICE JACKS

### DieHard® 2-1/2 Ton Aluminum/Steel **DieHard** Service Jack

- · Built with high strength aircraft grade aluminum
- · Hydraulic oil by-pass system protects ram from being over-extended
- Full 360 degree swivel saddle with rubber grip seat



Min. height: 3.94" Max height: 18.31"

## DieHard<sup>®</sup> 3 Ton Garage Jack **DieHard**

- · Safety bypass system prevents ram over travel for safe operation
- Swivel saddle and rear casters provide easy jack positioning





### DieHard<sup>®</sup> 1-1/2 Ton Aluminum/Steel **DieHard** Service Jack

- · Built with high strength aircraft grade aluminum
- · Hydraulic oil by-pass system protects ram from being over-extended
- Full 360 degree swivel saddle
- with rubber grip seat







# SERVICE JACKS

### **TEQ Correct 5-Ton Heavy Duty Service Jack**

Long frame for extra reach

· Full swivel rear casters

TEQ

Min. height: 5-7/8" Max height: 22"

### DieHard® 3 Ton SUV Trolley Jack DieHard

- 360 degree handle
- Safety over load system prevents use beyond rated capacity
- · Hydraulic oil by-pass system protects ram
- from being over-extended



# DieHard<sup>®</sup> 2-1/2 Ton Quick Start Low **DieHard**

Min. height: 7.56" Max height: 21"

- **Profile Trolley Jack**
- · Quick Start for faster operation to contact point
- · Safety over load system prevents use beyond rated capacity
- · Hydraulic oil by-pass system protects ram from
- being over-extended

### EQP DH20001



#### DieHard<sup>®</sup> 2.5 Ton Hydraulic Trolley Jack DieHard

- Safety over load system prevents use beyond rated capacity
- Hydraulic oil by-pass system protects ram from being over-extended
- Swivel saddle & rear casters
- for easy jack positioning

### EOP DH20013



### **DieHard<sup>®</sup> 2 Ton Hydraulic Trolley Jack**

- Safety over load system prevents use beyond rated capacity
- Hydraulic oil by-pass system protects ram from being over-extended
- Swivel saddle & rear casters
- for easy jack positioning





EQP DH20008 Max height: 13"

# DieHard<sup>®</sup> 2-Ton Trolley Jack & **DieHard** 2 Jack Stands Combo



EQP DH20007 Min. height: 5.12" **RO**9 Max height: 13"

**2-Ton Jack Stands** Min. height: 10.32" Max height: 16.22"





Rise: 52"

Overall Length: 83"

Overall Width: 41"

Lowered Height: 5"






# DieHard<sup>®</sup> Scissor Jack DieHard



Min. height: 4.13" Max height: 15.13"



- Removable, non-drip spout allows for threaded hose connection
- Telescoping pick-up tube for 15 to 55-gallon drums
- $\cdot$  Three-tier, threaded bung fits standard 2" and 1.5" drums LIN 1340

\$2099 LINCOLN

### Plews" Heavy-Duty Barrel Pump 🛛 🧖

- Includes standard bung adapter
- Two piece telescoping suction tube fits 30 to 55 gallon drums
- Dispenses approximately 10 oz. of fluid per stroke
- CPM 55-123



# **OIL/LUBE SERVICE BARREL PUMPS AND**

### HAND OPERATED PUMPS FILL-RITE<sup>®</sup> Rotary Series 10 GPM Pump

- · Fits drums, totes and barrels
- Vacuum breaker included
- · Cast aluminum housing
- 2" NPT bung mount
- TUT FR112

### FILL-RITE<sup>®</sup> Piston Action Hand Pump

- with Hose and Nozzle, 20 gallons per 100 strokes.
- · Aluminum body with stainless steel liner.
- Anti-siphon valve.
- · Pump can be set-up for reverse flow
- TUT FR152



# TRANSFER PUMPS

### FILL-RITE<sup>®</sup> 115V AC Direct Drive FILL-RITE **Heavy-Duty Transfer Pump**

- · Heavy-duty switch and built-in check, bypass, and pressure-relief valves
- · Thermal overload protector
- Includes UL Listed 3/4" x 12' hose and manual nozzle
- 1" female NPT on suction pipe/2" male NPT on bung
- inlet, 3/4" NPT outlet
- Tank adapter. Full 1/3-HP 115-Volt AC/60Hz motor
- 5.5-Amp, 1725 RPM



### FILL-RITE<sup>®</sup> 12V DC High Flow Transfer Pump FILL-RITE

- 20 GPM With Hose and Manual Nozzle
- Includes pump. 1" manual nozzle. 1" x 12' hose with static ground wire, 18' battery cable and 20" - 34" telescoping suction pipe
- Built-in strainer
- · 2" threaded base for tank mounting
- · Compatible with diesel, gasoline, kerosene, E15 and biodiesel up to B20



### FILL-RITE<sup>®</sup> 115V AC Transfer Pump FILL-RITE

- **15 GPM With Hose and Manual Nozzle**
- Includes pump, 3/4" manual nozzle, 3/4" x 12' UL hose with static wire, 20" - 34-1/2" steel telescoping suction pipe, and elbow
- · Built-in check valve and strainer
- Self-priming
- · 2" threaded base for tank mounting
- Compatible with diesel, gasoline, kerosene, E15 and biodiesel up to B20



### LINCOLN<sup>®</sup> 1550 Fuel Transfer Pump

- · For use with diesel, kerosene and mineral spirits
- The 1550 features a 360°, locking bung for proper positioning
- Three-piece telescoping pick-up tube for varying tank depths
- · Pre-wired, heavy-gauge, 18 ft. (5.5m) cable for operator convenience
- 13 ft. (4 m.) commercial-grade kink-resistant, anti-static hose Stainless steel 90° hose adapter
- LIN 1550





# TRANSFER PUMPS

### FILL-RITE<sup>®</sup> 12V DC Heavy Duty Transfer Pump FILL-RITE

- 15 GPM With Digital In-Line Meter, Manual Nozzle
- · Includes pump, TT10AN digital meter, 3/4" manual nozzle, 3/4" x 12' hose, and 20" - 34" steel telescoping suction pipe
- Adjustable electric junction box rotates 180°
- · Thermally protected motor prevents
- overheating to maximize motor life
- Compatible with diesel, gasoline, kerosene, E15 and biodiesel up to B20

# TUT FR1219H

#### FILL-RITE<sup>®</sup> 12V DC Transfer Pump FILL-RITE

- **13 GPM With Hose and Automatic Nozzle**
- Includes pump, 3/4" automatic nozzle, 3/4" x 10' hose with static wire, 15' 12-gauge 2-wire battery cable, 5' ground wire, 15-1/4" - 29-1/4" 2-piece polypropylene suction pip and elbow
- Built-in strainer
- 2" threaded base for tank mounting
- 1/4 HP motor
- Compatible with diesel, gasoline, kerosene, E15 and biodiesel up to B20



### FILL-RITE<sup>®</sup> 12V DC Transfer Pump

- **15 GPM With Hose and Manual Nozzle**
- Includes pump, 3/4" manual nozzle, 3/4" x 12'
- - Built-in strainer
- · 2" threaded base for tank mounting
- 1/4 HP motor
  - Compatible with diesel, gasoline, kerosene, E15 and biodiesel up to B20



# FILL-RITE<sup>®</sup> RD Series FILL-RITE

· UL and cUL certified to transfer gasoline and other flammable liquids · Compatible with gasoline, diesel, biodiesel (up to B20), kerosene and E15 Its compact design allows it to fit where larger pumps won't and it is configurable to accommodate a variety of needs for both inlet and outlet positioning





Multiple Mounting Options Bung, foot or handheld. **Configurable Flanges Position the Inlet and Outlet** hoses to fit your needs. Remove 2 bolts and rotate.

Pump kit includes manual nozzle, 8 ft. discharge hose, 6 ft. suction hose and quick connect power cord with alligator clips



### FILL-RITE FILL-RITE<sup>®</sup> 901 4-Wheel Mechanical Meter 6 - 40 GPM

· Flow ports can be positioned vertically or horizontally

 This meter has a 1 in. inlet and outlet package fittings to install in the 4200 Series pump UL/cUL listed

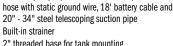




\* Please note finance payments vary with every transaction, based on transaction size, prevailing rates, credit history, and other factors. Terms may also vary. All programs subject to final approval by Affiliated Financial Services.



FILL-RITE







# **OIL/LUBE SERVICE**



#### FILL-RITE<sup>®</sup> Arctic Diesel Nozzle FILL-RITE

These automatic nozzles and hoses are rated at -40° F

1" TUT FRNA100DAU00





#### **FILL-RITE**<sup>®</sup> Transfer Pump Hoses **FILL-RITE**

3/4" x 20 ft. TUT FRH07520



# **GREASE GUNS**

Legacy<sup>®</sup> Workforce<sup>™</sup> Grease Guns LINCOLN<sup>®</sup>Grease Guns Workforce<sup>™</sup> Grease Guns feature an automatic **Heavy-Duty Pistol Grip Gun** bleeder, 3-way loading; bulk filler, nipple, and · With 18" whip hose cartridge with a 4-jaw coupler Extra heavy follower spring ensures positive priming leene **Heavy-Duty Lever Action** and uninterrupted with Rigid and pumping action **Flexible Extensions** LIN 1133 LEG L1355 Heavy-Duty Pistol Grip **Heavy-Duty** Exclusive flip-over-**Pistol Grip** follower spring and with Flexible Extension 3-way loading LEG L1325 LIN 1134 \$**80**99 Heavy-Duty Lever Action Heavy-Duty 16 oz. Suction Gun Flip-over-follower and 3-way loading LIN 1142 LEG L1700 49 Plews LubriMatic Grease Guns Standard-Duty Standard-Duty Lever Action Pistol Grip · Develops up to 6,000 psi · Develops up to 5,000 PSI · Equipped with 3-1/2" grease Delivers 1 oz of grease/40 strokes pipe and coupler CPM 30-200 CPM 30-300

### LINCOLN<sup>®</sup> Professional Air LINCOLN **Operated Grease Gun**

- Continuous operation when trigger is pulled
- · 40:1 ratio motor design with low
- pressure operation
- Includes 18" whip hose

LIN 1162

\$**17<u>3</u>99** 



### BATTERY OPERATED GREASE GUNS DEWALT<sup>®</sup> 20V MAX Lithium Ion Grease Gun Kit With LED Assist Light · Kit includes Fast Charger, 42" flexible hose, (1) 20V MAX XR Li-Ion battery, shoulder strap and Kit Box SBD DCGG571M1 \$**47**1 DEWALT Milwaukee® M18<sup>™</sup> Cordless 2-Speed Grease Gun Kit 10,000 PSI max operating pressure · Max flow-rate of up to 10 oz/min · Air bleeder valve for quick priming LINCOLN · Lock-on/lock-off trigger delivers added user convenience Includes M18<sup>™</sup> Cordless 2-Speed Grease Gun. (2) M18<sup>™</sup> RED LITIUM Batteries, Multi-Volt Battery Charger and Hard Case MLK 2646-22CT Milwaukee LINCOLN<sup>®</sup> 20V LI-ION PowerLuber<sup>™</sup> Kit LINCOLN · Built-in 3-point stand keeps the tool upright · Built-in LED worklight Outputs grease in cold temperatures down to -12°C · Dispenses up to 14 grease cartridges per charge 20V (2) Battery Kit 20V (1) Battery Kit LIN 1884 LIN 1882 60099 LINCOLN<sup>®</sup> POWERLUBER<sup>™</sup> ACCESSORIES LINCOLN<sup>®</sup> PowerLuber<sup>™</sup> 30" *LINCOLN* LINCOLN<sup>®</sup> Hydraulic LINCOLN Whip Hose Coupler 1/8" NPT Female LIN 1230 LIN 5852 Ş**Q**89 LINCOLN<sup>®</sup> Digital Oil Meter LINCOLN

- · Includes a 13" flexible extension and nozzle
- · 8 GPM, measures in pints, quarts, gallons, litres





67

LIN 982



**0il/Lube Service** 

# A/C & SERVICE SYSTEMS



## A/C OILS



### A CPS<sup>®</sup> MAXXAIR R-134a A/C Service System CDS<sup>®</sup>

- · 7" Color touch-screen control panel
- · Optional maximum load up to 100 kg
- · Refrigerant Management System monitors filter life and refrigerant usage
- Ouickly access all functions from the main screen
- · Home Screen features 5 Selectable Functions along with touch keys and information icons
- · Refrigerant Charging Screen with interactive touch pad and port selection, database, and change UOM touch keys
- Supports multiple languages/UOM
- · Hose management built into the handle assembly
- 12.67cc Oil-less Compressor: designed and built by CPS for high capacity commercial applications, eliminates failure issues due to improper oil filling of traditional compressors
- · Motor-controlled ball valves: opens wider for greater flow, resistant to clogging of debris or sealants, faster recovery and tank fill
- 30 lbs Tank

CPS MX134

\* Contact your local store for pricing and availability FINANCE IT

### CPS<sup>®</sup> MAXXAIR R1234yf A/C Service System CDS<sup>®</sup> R

- 7" Color touch-screen control panel
- · Optional maximum load up to 100 kg
- · Refrigerant Management System monitors filter life and refrigerant usage
- Ouickly access all functions from the main screen
- · Home Screen features 5 Selectable Functions along with touch keys and information icons
- · Refrigerant Charging Screen with interactive touch pad and port selection, database, and change UOM touch keys
- Supports multiple languages/UOM
- · Hose management built into the handle assembly
- · 12.67cc Oil-less Compressor: designed and built by CPS for high capacity commercial applications, eliminates failure issues due to improper oil filling of traditional compressors
- · Motor-controlled ball valves: opens wider for greater flow, resistant to clogging of debris or sealants, faster recovery and tank fill
- 30 lbs Tank

**CPS MX1234** 

\* Contact your local store for pricing and availability FINANCE IT

# LEAK DETECTION KITS

### UView Leak Guard<sup>™</sup> A/C Sealer

- Designed for use with the Spotgun<sup>™</sup> injection system
- · Fully compatible with R-134a and R-12, contains A/C UV dye
- · Specifically formulated to slow leaks that can occur over a 6-12 month period
- SAE certified will not harm A/C equipment

### 8 oz UVW 480308 1 oz UVW 480301 199

Please note finance payments vary with every transaction, based on transaction size, prevailing rates, credit history, and other factors. Terms may also vary. All programs subject to final approval by Affiliated Financial Services.

### Patented motor-controlled ball valves · Patented oilless compressor

· Displays max load up to 220 lbs. (100 kg)

· 7" color touch screen control panel

· System monitors filter life and refrigerant usage

· One machine covers both R-134a and R-1234yf

· Comes standard with a 30 lb. recovery tank, a 6 CFM vacuum pump, and a built-in database · 1-2-5 Warranty - 1 year parts and labor, 2 years parts and 5 years on the compressor

C CPS<sup>®</sup> MAXXAIR R-134a/R-1234yf A/C Service System

- CPS MX3030
- \* Contact your local store for pricing and availability FINANCE IT

### UView Spotgun<sup>™</sup> R-12/R-134a and Wiew **R-1234yf Oil Injection Kits**

- · Pull the trigger to inject a precise amount of oil into the A/C system and you're done
- · Allows for compliance with J2788 or J2843 SAE standards (separate oil injection)
- Excellent for use with SAE certified A/C equipment

### R-12 and R-134a Compliant with J2788

- Kit includes Spotgun<sup>™</sup> injector
- · R-12 and R-134a adapters
- PAG 46 oil cartridge 240 mL





Mituvac\_

CDS

# MITYVAC<sup>®</sup> FLUID EXTRACTOR SYSTEMS

- 7.3 Litre Fluid Evacuator Plus
- Hand operated pump 2-way valve allows for draining/refilling - no shop air or electricity required



- 8.8 Litre Pneumatic Vac Evacuator · Includes brake bleeding adapter kit and muffler for silent operation
- LIN MV7300
- 7.3 Litre Fluid Evacuator
  - Hand operated pump. Includes 5' long flex hose and (2) dipstick hoses.
- **LIN MV7400**



### **TRAILER & TOWING** ERICKSON TIE-DOWN STRAPS ERICKSON Erickson Wire Flip Anchor Ring 5000 lb. ERICKSON Erickson Ratchet Tie-Downs 1200 lb. - 4-Pack Mounting Bracket: 3-1/2" x 1-1/8" · Patented moulded rubber handles Inside Ring Dimensions: 1-5/8" x 1-1/2" 1" x 15' Mounting Holes: 2-1/4" Centre to Centre (7/16" Square Holes) ERI 31415 2-Pack ERI 09170 \$**8**99 Erickson Double J-Hooks Ratchet Straps 10,000 lb. · Heavy-duty metal hooks Grote Triangle Warning Marker Kit • 2" x 27' ERI 78627 · Reflective up to 1/2 mile MLERI · Folds for easy storage in included carrying case 3-pack LTG 71422 **Erickson Heavy Duty Tow Strap** 4250 lb. (Maximum Vehicle Weight). 8500 lb. (Breaking Strength) · With forged hooks and blue polyester web • 2" x 15' BRAKE CONTROL ERI 34405 **CURT<sup>™</sup> Spectrum Trailer Brake Controller** Controls all brake settings with a simple push-button rotary knob · Triple-axis, motion-sensing accelerometer for highly responsive, smooth stops Operates 2-8 trailer brakes at a time (1-4 axles)

# ERICKSON BUNGEY AND EPDM STRAPS

21" (4 Pack)

ERI 06603

31" (4 Pack)

ERI 06604

### Erickson Industrial EPDM Rubber Tarp Strap

99 99 Erickson Bag Assortment **Bungey Kit** 10-Pack • (2) 13" x 8mm, (2) 18" x 8mm, (2) 24" x 8mm, (2) 30" x 9mm,

15" (4 Pack)

ERI 06602

(2) 36" x 10mm

34" hook to hook

ERI 06704

ERI 06619 S**O**99

# **ERICKSON ANCHORS**

Erickson Heavy Duty Re-tractable Anchors 1000 lb.

- · Snaps up, Snaps down
- No-Drill Installation
- · This model works with: Ford F series 1998 2014 (6' & 8' Beds, Ford Rangers 1993 - 2012, Chevy/GMC 2000 - 2013, Dodge Rams 1995 - 2015 (09-15- Rail Cap Cut Required)



### Erickson Wire Flip Anchor 1200 lb. ERICKSON

- Mounting Bracket: 2-1/4" x 3/4"
- 1-1/2" Centre Distance on Mounting Holes
- 1/4" Hole in Mounting Bracket Ring: 1-1/4" x 1" 2-Pack ERI 09108

Ş**Q**99

### Erickson Surface Mount Anchor 1200 lb. ERICKSON

- Diameter: 4-1/8"
- · Mounting Holes: 1-3/16" Centre to Centre (1/4" Holes) • Anchor Ring: 1-1/2" x 1-3/4"



HPK 1200472025 **Д <u>Я</u> 9**9





· 6-brake capacity

TOW 51170

TOW 51180

### HPK 1200472035



· Stores multiple vehicle-trailer profiles

#### HOPKINS<sup>®</sup> Agility<sup>™</sup> Proportional Brake Control HOPKINS

 Plug-In simple<sup>®</sup> connection allows for quick installation and removal

HOPKINS<sup>®</sup> Impulse<sup>™</sup> Digital Brake Control

Percentage of braking power shown in a digital LED display

CURT<sup>™</sup> Echo Mobile Trailer Brake Controller

· Bluetooth connection to control all brake settings from your smartphone

Zero-tool, plug-and-play install between vehicle-trailer 7-way connectors

### 8-brake capacity

HPK 1200472094

#### Hopkins<sup>®</sup> Reliance<sup>™</sup> Plug-In Simple!<sup>®</sup> Brake Control HOPKINS Controls up to 4 trailer brakes

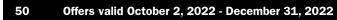
- Time-based braking
- Percentage of braking power shown
   Limited Lifetime Warranty
- · Plug In Simple Feature

HPK 1200472084

### Hopkins<sup>®</sup> Brake-Force<sup>™</sup> Brake Control Hopkins

- Plug-In Simple® connection allows for quick installation and removal
- · LED indicator shows braking intensity
- 4-brake capacity







# **TRAILER & TOWING**

### Erickson Aluminum Truck Rack ERICKSO

· 800lbs. Capacity

ERI 07705

- No Drill Mounting System
- · Sliding load stops for load stabilization



### **Erickson Folding Cargo Carrier**

- 20" Wide x 60" Long x 18" High
- 500lbs, Capacity
- Collapsible steel basket for easy storage





### Erickson Big Bed<sup>®</sup> Senior Hitch mounted truck bed extender

- · 400lbs. Capacity
- · Folds for easy storage Extends truck bed 4ft and is 4ft wide when open





# CURT<sup>™</sup> CHROME FINISH **SCURT** TOW/TRAILER BALLS

### CURT<sup>™</sup> Chrome Switch-Ball<sup>™</sup>Set

 The exclusive 'J' Groove design ensures that when the ball is installed on the shank and engaged by a coupler, the hitching system is secure and has been proven safe through independent testing



- Switch Ball<sup>™</sup> is designed so the weight bearing capacity is resting on the shank taking the stress away from the ball, freeing the coupler from friction and binding, providing smoother and safer towing · No tools required



Ball diameter: 1 7/8", 2", and 2-5/16" Shank length: 2 1/4" Shank depth: 1" Capacity: 8,000 Lbs.

	Ball Size	Shank Diameter x Length	Capacity	Line Code	Part Number	Price
	1-7/8"	3/4" x 1-5/8"	2,000lbs.	TOW	40161	\$9.99
	1-7/8"	1" x 2-1/8"	3,500lbs.	TOW	40162	\$11.99
	1-7/8"	1" x 3"	3,500lbs.	TOW	40072	\$12.99
	2"	3/4" x 1-3/4"	3,500lbs.	TOW	40164	\$10.99
	2"	1" x 2-1/8"	6,000lbs.	TOW	40166	\$10.99
	2"	1" x 3"	6,000lbs.	TOW	40074	\$11.99
	2-5/16"	1" x 2-1/8"	7,500lbs.	TOW	40167	\$13.99
	2-5/16"	1-1/2" x 2-5/8"	10,000lbs.	TOW	40168	\$16.99

# CURT<sup>™</sup> COUPLERS ØCUR

### Straight-Tongue Coupler with Posi-Lock 3,500 Lbs.

- · Passes SAE-684 performance testing as a class 2 coupler
- · Spring and nut posi-lock mechanism allows for easy adjustment · Constructed from die-cut, punched out steel Fits 2" wide

Fits 1-7/8" wide straight trailer tongues TOW 25128



### straight trailer tongues TOW 25153 \$1699





Pin Diameter Weight 0.6 TOW 21401 \$799

Pin Diameter Weight 0.88 TOW 21501 S**-7**99







### CURT<sup>™</sup> Universal Trailer Coupler Lock

Fits most couplers

- · Prevents trailer ball from being inserted into the couple
- · Protected by a durable hammer-tone epoxy finish



### CURT<sup>™</sup> 5/8" Hitch Lock

- 5/8" diameter pin fits 2" x 2" receiver tubes
- · Usable pin length is 2.850" (not compatible with double-walled receiver tubes)

TOW 23518

# **Deadbolt Hitch Lock**

• 1/4" pin fits latch-type couplers with a max span of 7/8" · Protected by a durable chrome-plated finish





# CURT<sup>™</sup> BALL MOUNTS SCURT

CURT<sup>™</sup> Commercial Duty Forged Ball Mounts

20,000 Lbs. 2-1/2" Shank, 4" Drop

TOW 45458



### CURT<sup>™</sup> Multi-Ball Mount with Hook

- (2" Solid Shank, 1-7/8", 2" & 2-5/16" Chrome Balls)
- · Allows for quick switching between trailer ball sizes
- · Tow hook perfect for vehicle recovery towing applications Mounts on trailer hitches with a 2" x 2"
- receiver tube opening
- Tow hook limited to trailer hitch capacity
- Shank constructed from solid steel
- for optimum strength



### CURT<sup>™</sup> Forged Ball Mounts 17,000 Lbs.

2" Shank, 2" Drop, 8-1/2" Long | 2" Shank, 4" Drop, 8-1/2" Long TOW 45340 \$4699









<sup>\*</sup> Please note finance payments vary with every transaction, based on transaction size, prevailing rates, credit history, and other factors. Terms may also vary. All programs subject to final approval by Affiliated Financial Services.





# WELDING

# WELDING GLOVES

# Forney<sup>®</sup> Heavy-Duty with Reinforced Thumb,

- Blue, Large
- · Premium side-split leather palm and back
- · Fortified with heat resistant Kevlar thread
- · Cotton foam lining for moisture absorption and heat protection.

FNY 53422



# Lincoln Electric® Traditional MIG Stick

- **Welding Gloves** · Made of heat and flame resistant shoulder split cowhide
- · Kevlar stitching with welted seams for added durability · Full sock lining with straight thumb for improved finger
- tip sensitivity
- · 5 inch cuff for added welding protection





# FORNEY® ACETYLENE OXY/FUEL OUTFITS

### Forney<sup>®</sup> Medium Duty Acetylene OXY/FUEL Outfit



and cuts up to 6"

FNY 1705



### Forney<sup>®</sup> Acetylene/OXY Hose 1/4" x 25'



# TORCH KITS

### Forney<sup>®</sup> Self-Igniting Trigger Torch

Adjustable flame control knob

· Ideal for soldering copper pipes, brazing, heat treating and light welding



Forney<sup>®</sup> Pencil Flame Torch

 Propane torch, adjustable flame knob for control and economy FNY 61539



# Lincoln Electric Magnum<sup>®</sup> 100SG spool gun

- · Provides reliable and precise wire feeding performance for soft aluminum wire
- Works with the Easy Mig 140 and Easy Mig 180 wire-feed welders
- No expensive gun or bulky adapter module is required
- Cushioned carrying case protects the gun during transport and storage



### °60499

Please note finance payments vary with every transaction, based on transaction size, prevailing rates, credit history, and other factors. Terms may also vary. All programs subject to final approval by Affiliated Financial Services.

### Lincoln Electric<sup>®</sup> K1297 AC/DC LINCOLN 225/125 Stick Welder 125A DC/225A AC

- · Attractive classic design style
- · AC polarity is ideal for heavier plate, greater deposition and faster travel speeds
- DC polarity provides extremely stable arc action and, by switching polarities, greater control over the weld depth
- Front mounted AC/DC polarity switch and full range amperage selector switch for accurate and dependable procedure setting





# FORNEY<sup>®</sup> STICK ARC WELDERS

Forney<sup>®</sup> AC/DC Arc Welder

- 235FI 230V 230A Electrode holder cable 4.6m.
- ground clamp cable, both cables with dinse connector
- Input cable American Wire Gauge (AWG) 10, 4.6m. 50A plug
- CSA-Approved 20% @ 235A; 50% @ 150A AC,

20% @ 180A; 35% @ 135A DC



# FNY 314

### Forney<sup>®</sup> 298 Stick Arc EASY WELD<sup>™</sup> 200ST 120V 90A

- · Inverter power system with 120V input, 90A output
- · TIG capable (sold separately)
- · Flip a switch and change between Stick and TIG
- · Integrated consumable/storage area
- · Handles up to 1/8" electrode
- Welds 16 gauge up



### Forney<sup>®</sup> Easy Weld<sup>™</sup> 140MP Machine *→ orney*

- · Multi-process welder: MIG/DCTIG/Stick welder (TIG torch not included)
- Welds up to 5/16", uses gases
- wire .030"/.035", solid wire .024"/.030"
- · Up to 1/8" stick electrode
- · 120V input power
- · Gauges & gas hose not included
- **FNY 271**





- to 5/16"



LINCOLN





For more information, contact your local CarQuest representative.

57

# **INVENTORY REDUCTION SALE** ALL ITEMS OFFERED ON THIS PAGE ARE LIMITED QUANTITIES, WHILE SUPPLIES LAST. PLEASE CONTACT YOUR LOCAL STORE FOR AVAILABILITY.

Shop Cleaning

SM Arnold<sup>°</sup> Disposable **Car Seat Covers** 32" x 52" 0.5 White 250 Per Roll

SAR 83-505 S91.99

32" x 52" 1.0 Transparent 100 Per Box SAR 83-504

**S72.99** 

SM Arnold<sup>°</sup> Disposable **Steering Wheel Covers** 

24" x 4" 0.8 White 250 Per Box SAR 83-506



SM Arnold<sup>°</sup> Disposable Gear Shift Covers

5.5" x 5.7" 0.8 White 500 Per Box SAR 83-507

# \$39.99

SM Arnold<sup>°</sup> 3-in-1 **Essential Disposable** Interior **Protection Kit** SAR 83-508

\$82.99



SAR 85-781 **S52.99** 

24" x 200' 4 SAR 85-783 **S79.99** 

21" x 200' 3 SAR 85-777

S63.99

SM Arnold<sup>®</sup> Professional Pad Cleaning Tool SAR V1



SM Arnold<sup>®</sup> 30" Small Broom SAR 92-416

**S8.99** 

Standard-Duty Broom Brace with Wing Nuts SAR 92-992





SM Arnold<sup>®</sup> Professional Windshield Squeegee Unassembled 10" Head, Metal Screw-in Handle extends from 27" to 46"

SAR 85-662 \$9.99

10" Head, 5" Metal Yoke, 21" Wood Screw-in Handle SAR 25-622

S5.49

10" Plastic Head, 20" Plastic Screw-in Handle SAR 25-623

\$5.49

SM Arnold<sup>°</sup> Shop **Ticket Holders** 15-Packs **Black Trim with Stran** and Grommet

SAR 41-922 S46.99

Red Trim with Strap and Grommet SAR 41-924

**\$46.99** Yellow Trim with Strap

and Grommet SAR 41-926 **\$46.99** 

### Lighting

Bayco<sup>®</sup> OSHA Contractor Grade Triple-Tap with Lighted End 25', 14/3 BAY SL-740L \$28.99

100', 14/3 BAY SL-745L

S91.99

Bavco<sup>°</sup> OSHA All Season **Triple-Tap with Lighted Ends** 50', 12/3

**BAY SL-9106** \$91.99

100', 12/3 BAY SL-9108

**S124.99** 

**Bayco<sup>°</sup> OSHA Contractor Grade Single-Tap** 50', 14/3 BAY SL-753L









Bayco° Nightstick° Multi-Function - 5 lighting modes BAY NSP-4610B S35.99

**BAYC0° Replacement 15w Fluorescent Bulb** BAY SL-223

Bavco<sup>°</sup> Nightstick<sup>°</sup>

Lights 140 Lumens

BAY MT-130

**BAY MT-120** 

\$21.99

\$24.99

Mini-TAC Gooseneck Light

Bayco° NIGHTSTICK° Mini-TAC







BAY SL-875 **S86.99** 50'

40'

**BAY SL-8908** S106.99



### **Battery Service**

Schumacher<sup>®</sup> 275A 6/12V Battery Charger/Engine Starter CBC SC1326

# \$346.99

Schumacher<sup>®</sup> Wireless 6/12V Battery and 12/24V System Tester CBC SBT-1 \$257.99









# **INVENTORY REDUCTION SALE**

ALL ITEMS OFFERED ON THIS PAGE ARE LIMITED QUANTITIES, WHILE SUPPLIES LAST. PLEASE CONTACT YOUR LOCAL STORE FOR AVAILABILITY.

### Lifting & Support

STRONGARM° Heavy Duty Air Hydraulic 20-Ton Service Jack JET 030445 \$805.99

**TEQ CORRECT 1-1/2-Ton** Aluminum/Steel **Service Jacks** EOP 3460PV

# S123.99

**AUTOCRAFT**° **Trolley Jacks** 

2-Ton EQP AC924

S41.99 2-1/2-Ton

EQP AC3490 S62.99

**TEQ CORRECT Trolley Jack** 2-1/2-Ton

EQP TQ3490 S62.99

2-Ton EQP TQ924 S41.99

**TEQ CORRECT 2-Ton Trolley Jack & Jack Stands Combo** EQP TQ925

# **S70.99**

AUTOCRAFT° 2-Ton **Trolley Jack & Jack Stands Combo** EQP AC925

\$70.99

AUTOCRAFT° Scissor Jack 1-1/2-Ton EOP AC926 S22.99

**TEO CORRECT Scissor** Jack 1-1/2-Ton EOP T0926

\$22.99

**TEQ CORRECT Professional Series Bottle Jack** 12-Ton Short EQP 3113

**TEQ CORRECT** Wheel Chocks EQP TQ3450 **S17.99** 

S67.99







**Engine Leveler** EQP AC932 \$33.99 **TEQ CORRECT Engine Leveler** EOP T0932

**AUTOCRAFT°** 

\$33.99

**TEQ CORRECT Ratcheting** Jack Stands 3-Ton

EQP TQ938 S33.99

EQP TQ942 \$25.99

**TEQ Correct Quick Start Jack Stand** EQP TQ43002

S25.99

AUTOCRAFT<sup>®</sup> Ratcheting **Jack Stands** 2-Ton

EOP AC942 S25.99

3-Ton EOP AC938 S33.99

6-Ton EOP AC922 S27.99

### **Oil/Lube Service**

FILL-RITE<sup>®</sup> 901 4-Wheel Mechanical Meter 6 - 40 GPM TUT 901CMK4200 S342.99



**Air Tools** 

CP 1" Heavy-Duty Impact CP CP7776 \$866.99



**Shop Equipment** 

**TEQ CORRECT Shop Seat** EQP 96001PV S33.99



### **Tool Storage**

International<sup>®</sup> 65" **Backwall Support** SPG GWBWSP 112.99



\* Please note finance payments vary with every transaction, based on transaction size, prevailing rates, credit history, and other factors. Terms may also vary. All programs subject to final approval by Affiliated Financial Services.



## **Trailer & Towing**

**Tire Service** 

MIL EX516DIG

S18.99

MII S516

S48.99

**Service Gauges** 

MIL S-982 \$31.99

**Power Tools** 

Impact

CP CP8738

\$251.99

CP 3/8" Cordless

Milton° EXELAIR<sup>™</sup> Digital

**Tire Gauge with Extended** 

Swivel Dual Air Chuck

**Milton° Straight Foot** 

Milton<sup>°</sup> Dual Head Chuck

**Dual Head Chuck** 

CURT° Pipe Mount **Swivel Jack** Top Wind 15" TOW 28323

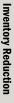


\$85.99



**CURT° A-Frame Jack** 









66







GET THE EQUIPMENT YOU NEED WITH THE FINANCING THAT FITS Select your equipment and reach out. We'll take care of the rest! • Earn Carquest Dollars • Variety of Leasing Options

- Flexible Payment Terms
  - ent Terms Instant Approvals\*\*

Call 1-855-209-0999 or visit groupesfa.com/carquest to apply today



\*\*On approved credit. Minimum total equipment cost of \$2000 plus applicable taxes. Please note, finance payments vary with every transaction, based on size, prevailing rates, credit history and other factors. Terms may vary. All programs subject to final approval by Affiliated Financial Services. See our ad on page 2 for more details. E.A.O.E.